


PRODUCT CATALOGUE



ABOUT US

Ascentech, a DAC certified ISO 9001 & 14001 organization, has been a leading name in LED lighting from 2014. Ascentech is recognized as an R&D house. Ascentech has state-of-the-art testing equipments and conceives, designs and makes LED based products, including all electronics like led PCB's, LED drivers and fixtures. After final assembly, extensive in-house testing is done before supplying products to the market. We, at Ascentech, believe that it is critical for our products to have better illumination ability and energy efficiency and be also 100% fault-free. Therefore, to deliver the best quality products, we have followed a quality management process that adheres to international standards. We are backed by a pool of quality personnel who regularly check the production process to ensure that we leave no loopholes for any kind of fault to occur.

Ascentech vast product range is well accepted by various government, semi-government organizations/ institutions and private companies and has received satisfactory performance test certificates from them. Research & Development Ascentech has developed the technology behind LED-lighting systems after investing many man-years in R&D, mastering the technology - electronics and optics. We have an R&D lab having a dedicated facility and team working on new and innovative products for energy conservation. To meet the latest market demands, we are backed by a well equipped manufacturing unit with latest equipment and machines. Based on advanced and sophisticated technology, the different machines installed at our unit are capable of achieving our target production with full accuracy and quality.





COB SWIVEL DOWN LIGHTS



FGDL-05

 WATTAGE
 :
 9W

 HEIGHT
 :
 45 mm

 DIA
 :
 100 mm

 COLOUR
 :
 6500K

 CUT OUT DIA:
 80 mm



FGDL-07

WATTAGE : 15W
HEIGHT : 55 mm
DIA : 115 mm
COLOUR : 6500K
CUT OUT DIA : 95 mm



FGDL-09

 WATTAGE
 :
 20W

 HEIGHT
 :
 75 mm

 DIA
 :
 140 mm

 COLOUR
 :
 6500K

 CUT OUT DIA
 :
 120 mm



FGDL-10

WATTAGE : 24W
HEIGHT : 75 mm
DIA : 140 mm
COLOUR : 6500K
CUT OUT DIA : 120 mm



FGDL-11

WATTAGE : 30W
HEIGHT : 75 mm
DIA : 160 mm
COLOUR : 6500K
CUT OUT DIA : 140 mm



FGDL-13

WATTAGE : 40W
HEIGHT : 75 mm
DIA : 160 mm
COLOUR : 6500K
CUT OUT DIA : 140 mm





CRI >80

>30,000 Hrs.



COB SPOT DOWN LIGHTS



FGDL-15

 WATTAGE
 :
 9W

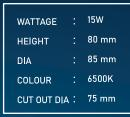
 HEIGHT
 :
 65 mm

 DIA
 :
 75 mm

 COLOUR
 :
 6500K

 CUT OUT DIA :
 65 mm







FGDL-19

 WATTAGE
 : 20W

 HEIGHT
 : 90 mm

 DIA
 : 95 mm

 COLOUR
 : 6500K

 CUT OUT DIA : 85 mm

CONCEALED LIGHT

FGDL-01



WATTAGE : 05W

HEIGHT : 48 mm

DIA : 115 mm

COLOUR : Cool White

CUTOUT DIA : 75 mm

BODY : Aluminium with PC

FGDL-03



WATTAGE : 07W
HEIGHT : 63 mm

DIA : 116 mm
COLOUR : Cool Whit

: Aluminium with PC

CUTOUT DIA : 88 mm

BODY : Alumin

0



CRI >80

>30,000 Hrs.



COB TRACK LIGHTS



FGTK-01

WATTAGE : 5W
CCT : 6000K
BODY : Aluminium



FGTK-02

WATTAGE : 10W
CCT : 6000K
BODY : Aluminium



FGTK-03

WATTAGE : 20W
CCT : 6000K
BODY : Aluminium



FGTK-04

WATTAGE : 30W
CCT : 6000K
BODY : Aluminium







ADJUSTABLE LED SURFACE COB LIGHT



FGTK-06

WATTAGE : 10W
CCT : 6000K
BODY : Aluminium



FGTK-07

WATTAGE : 20W
CCT : 6000K
BODY : Aluminium

COB SURFACE CYLINDER



FGDL-20

WATTAGE : 7W
HEIGHT : 70 mm
DIA : 55 mm
COLOUR : 6500K



FGDL-21

WATTAGE : 12W
HEIGHT : 90 mm
DIA : 70 mm
COLOUR : 6500K



FGDL-22


WATTAGE : 18W
HEIGHT : 100 mm
DIA : 85 mm
COLOUR : 6500K







WALL LIGHT



FGWL-01

: 3W WATTAGE

LxBxH : 50x40x35 mm

: 3000K CCT

SHAPE : Rectangular

: 1 Way TYPE



FGWL-02


: 6W WATTAGE

LxBxH : 50x40x35 mm

: 3000K CCT

: Rectangular SHAPE

TYPE : 2 Way



FGWL-03

WATTAGE : 7W

LxBxH : 50x90x35 mm : 3000K

CCT

SHAPE : Rectangular

: 2 Way TYPE

FGWL-04

: 6W WATTAGE

LxBxH : 75x75x35 mm

: 3000K CCT : Square SHAPE

: 2 Way TYPE



FGWL-05

: 7W WATTAGE

LxBxH : 70x70x50 mm

: 3000K CCT : Square SHAPE

: 2 Way TYPE



FGWL-06

WATTAGE : 12W

LxBxH : 70x70x50 mm

CCT : 3000K

: Square

: 4 Way TYPE









FGWL- 07

WATTAGE

LxBxH : 75x110x40 mm

CCT : 3000K

SHAPE : Rectangular

TYPE : 2 Way



FGWL-08

WATTAGE

LxBxH : 160x80x45 mm

CCT

: Rectangular SHAPE

TYPE : 2 Way

WALL CYLINDER UP-DOWN SPOT LIGHT



FGDL-23

WATTAGE : 12W

HEIGHT : 125 mm

: 80 mm

COLOUR

: 6500K



CRI >80



>20,000 Hrs.



LED FOOT LIGHT

FGFT-01

LxBxH

WATTAGE : 3W

: 100x100x60 mm

COLOUR : 3000K

BODY : Aluminum

CUT OUT SIZE : 90x90 mm

FGFT-02




LxBxH : 100x100x60 mm

COLOUR : 3000K

BODY : Aluminum

CUT OUT SIZE : 90x90 mm



FGFT-03

WATTAGE : 12W

LxBxH : 100x100x60 mm

COLOUR : 3000K

BODY : Aluminum

CUT OUT SIZE: 90x90 mm







BULK HEAD LIGHT



FGBK-02

WATTAGE : 5W

LxBxH : 167x78x61 mm

CCT : 6000K

DIFFUSER : Polycarbonate



FGBK-02

WATTAGE : 10W

LxBxH : 167x78x61 mm

CCT : 6000K

DIFFUSER : Polycarbonate



FGBK-03

WATTAGE : 12W

LxBxH : 167x78x61 mm

CCT : 6000K

DIFFUSER : Polycarbonate



FGBK-03

WATTAGE : 15W

LxBxH : 167x78x61 mm

COLOUR : 6000K

DIFFUSER : Polycarbonate



FGBK-04

WATTAGE : 18W

LxBxH : 167x78x61 mm

COLOUR : 6000K

DIFFUSER : Polycarbonate



FGBK-04

WATTAGE : 20W

LxBxH : 167x78x61 mm

COLOUR : 6000K

DIFFUSER : Polycarbonate









LED ULTRA SLIM ROUND PANEL



FGPL-02 FGPL-15

WATTAGE 6W HEIGHT : 31 mm 31 mm DIA : 120 mm 120 mm : Cool White COLOUR Warm White CUT OUT DIA: 100 mm 100 mm BODY : PC PC



FGPL-04

FGPL-17

WATTAGE : 12W 12W HEIGHT : 32 mm 32 mm : 170 mm DIA 170 mm COLOUR Cool White Warm White CUT OUT DIA: 150 mm 150 mm BODY : PC PC



FGPL-03

FGPL-16

WATTAGE : 9W 9W **HEIGHT** : 31 mm 31 mm DIA : 120 mm 120 mm COLOUR : Cool White Warm White CUT OUT DIA: 100 mm 100 mm BODY : PC PC



FGPL-05

FGPL-18

WATTAGE : 15W 15W **HEIGHT** : 32 mm 32 mm : 170 mm 170 mm COLOUR Cool White Warm White CUT OUT DIA: 150 mm 150 mm BODY : PC PC





CRI >80 >40,000 Hrs.



LED ULTRA SLIM ROUND PANEL



FGPL-20 FGPL-07 WATTAGE : 20W 20W : 32 mm HEIGHT 32 mm : 225 mm 225 mm : Cool White Warm White COLOUR CUT OUT DIA: 200 mm 200 mm : PC PC BODY




FGPL-08			FGPL-21
WATTAGE		24W	24W
HEIGHT		32 mm	32 mm
DIA		300 mm	300 mm
COLOUR		Cool White	Warm White
CUT OUT DIA		275 mm	275 mm
BODY	:	PC	PC







LED ULTRA SLIM SQUARE PANEL



FGPL-28

WATTAGE

LxBxH

COLOUR

FGPL-47

: 85x85x21 mm 85x85x21 mm : Cool White Warm White

CUT OUT DIA: 77 mm 77 mm : PC **BODY** PC

: 6W

FGPL-29

WATTAGE : 9W

LxBxH : 120x120x21 mm COLOUR : Cool White CUT OUT DIA: 102 mm

: PC **BODY**

102 mm PC

120x120x21 mm

Warm White

FGPL-48

9W

FGPL-30

FGPL-49

12W

WATTAGE : 12W

: 144x144x22 mm LxBxH COLOUR : Cool White

CUT OUT DIA: 127 mm

: PC BODY

144x144x22 mm Warm White 127 mm PC

: PC

FGPL-31

BODY

FGPL-50

: 15W 15W WATTAGE LxBxH : 169x169x22 mm

: Cool White COLOUR Warm White CUT OUT DIA: 153 mm 153 mm

169x169x22 mm PC

FGPL-32

18W

: 18W WATTAGE

: 190x190x22 mm LxBxH

: Cool White **COLOUR** CUT OUT DIA: 178 mm

BODY : PC FGPL-51

190x190x22 mm

Warm White 178 mm

PC



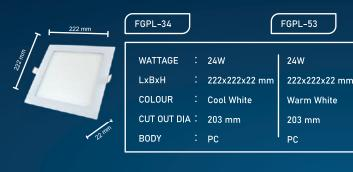


CRI >80

>40,000 Hrs.



LED ULTRA SLIM SQUARE PANEL







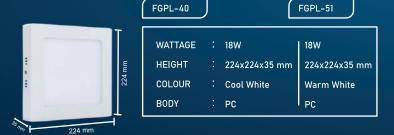






LED ULTRA SURFACE SQUARE PANEL











CRI >80 >40,000 Hrs.



LED ULTRA SURFACE SQUARE PANEL













CRI >80

>40,000 Hrs.



LED ULTRA SURFACE ROUND PANEL





FGPL-23 15W 35 mm : 225 mm 225 mm : Cool White Warm White PC



	WATTAGE	:	18W	18W
>	HEIGHT		35 mm	35 mm
	DIA		225 mm	225 mm
	COLOUR		Cool White	Warm White
	BODY		PC	PC

FGPL-24

FGPL-11



: 24W 24W WATTAGE **HEIGHT** : 35 mm 35 mm DIA : 300 mm 300 mm COLOUR : Cool White Warm White : PC BODY PC







LED DEEP ANTI GLARE SQUARE PANEL LIGHT



FGPL-71

COLOUR

: 12W WATTAGE

115x105x105 mm LxBxH : 6500K

: Aluminium **BODY**



FGPL-73

18W WATTAGE

150x135x135 mm LxBxH

6500K COLOUR **BODY** : Aluminium



FGPL-75

: 24W WATTAGE

: 170x160x160 mm LxBxH

: 6500K COLOUR

: Aluminium **BODY**

LED DEEP ANTI GLARE ROUND PANEL LIGHT



FGPL-70

WATTAGE HEIGHT : 50 mm : 120 mm : 6500K COLOUR CUT OUT DIA: 115 mm

: Aluminium



FGPL-72

WATTAGE: 18W : 50 mm **HEIGHT** DIA : 155 mm COLOUR 6500K CUT OUT DIA: 150 mm BODY : Aluminium



FGPL-74

WATTAGE **HEIGHT** : 50 mm : <u>1</u>75 mm DIA : 6500K **COLOUR** CUT OUT DIA: 170 mm **BODY** : Aluminium





CRI >80 >40.000 Hrs.



LED ULTRA SLIM ROUND PANEL LIGHT



WAT'
HEIG
DIA
COLC
BOD'

WATTAGE : 4W
HEIGHT : 16 mm
DIA : 80 mm
COLOUR : 6500K
BODY : Aluminum
CUT OUT DIA : 70 mm



FGPL-77

WATTAGE : 15W
HEIGHT : 16 mm
DIA : 165 mm
COLOUR : 6500K
BODY : Aluminum
CUT OUT DIA : 155 mm



FGPL-78

WATTAGE : 22W
HEIGHT : 16 mm
DIA : 215 mm
COLOUR : 6500K
BODY : Aluminum
CUT OUT DIA : 200 mm

LED ULTRA SLIM SQUARE PANEL LIGHT

FGPL-81



 WATTAGE
 :
 4W

 LxBxH
 :
 84x84x15 mm

 COLOUR
 :
 6500K

 BODY
 :
 Aluminum

 CUT OUT SIZE
 :
 70x70 mm



FGPL-82

 WATTAGE
 :
 15W

 LxBxH
 :
 162x162x15 mm

 COLOUR
 :
 6500K

 BODY
 :
 Aluminum

 CUT OUT SIZE
 :
 150x150 mm



FGPL-83

 WATTAGE
 : 22W

 LxBxH
 : 215x215x15 mm

 COLOUR
 : 6500K

 BODY
 : Aluminum

 CUT OUT SIZE
 : 200x200 mm





CRI >80

>40.000 Hrs.

Applications: Residential, Small Offices, Service Areas, Retail Shops etc..



LED ULTRA SURFACE ROUND PANEL LIGHT

FGPL-80

FGPL-7<u>9</u>

BODY

WATTAGE : 15W
HEIGHT : 32 mm
DIA : 168 mm
COLOUR : 6500K

: Aluminum



WATTAGE : 18W
HEIGHT : 32 mm
DIA : 215 mm
COLOUR : 6500K
BODY : Aluminum

LED ULTRA SURFACE SQUARE PANEL LIGHT

FGPL-85

FGPL-84

 WATTAGE
 : 12W

 LxBxH
 : 115x115x32 mm

 COLOUR
 : 6500K

 BODY
 : Aluminum



WATTAGE : 18W

LxBxH : 165x165x32 mm

COLOUR : 6500K

BODY : Aluminum



WATTAGE : 24W

LxBxH : 215x215x32 mm

COLOUR : 6500K

BODY : Aluminum

FGPL-86







LED STRIKER SLIM SURFACE LIGHT



FGPL-68

WATTAGE : 5W
HEIGHT : 15 mm
DIA : 68 mm
COLOUR : 6000K
BODY : Polycarbonate

FULL GLOW SURFACE STRIKER LIGHT



FGPL-69

WATTAGE : 5W
HEIGHT : 18 mm
DIA : 65 mm
COLOUR : 6000K
BODY : Polycarbonate









LED BULBS



RMLB-03 RMLB-05

WATTAGE : 7W 7W

HEIGHT : 110 mm 110 mm

LxB : 57 mm 57 mm

CAP TYPE : B22 B22

CCT : 6000K 3000K



RMLB-03

 WATTAGE
 :
 9W
 9W

 HEIGHT
 :
 110 mm
 110 mm

 LxB
 :
 57 mm
 57 mm

 CAP TYPE
 :
 B22
 B22

 CCT
 :
 6000K
 3000K

RMLB-05



RMLB-01

RMLB-11

WATTAGE : 12W 12W
HEIGHT : 120 mm 120 mm

LxB : 65 mm 65 mm

CAP TYPE : B22 B22

CCT : 6000K 3000K



RMLB-01

RMLB-11

 WATTAGE
 : 15W
 15W

 HEIGHT
 : 120 mm
 120 mm

 LxB
 : 65 mm
 65 mm

 CAP TYPE
 : B22
 B22

 CCT
 : 6000K
 3000K



RMLB-04

 WATTAGE
 : 20W

 HEIGHT
 : 133 mm

 LxB
 : 77 mm

 CAP TYPE
 : 822

 CCT
 : 6000K



RMLB-06

RMLB-06 RMLB-06

: 22W 24W WATTAGE 25W **HEIGHT** : 150 mm 150 mm 150 mm LxB : 80 mm 80 mm 80 mm CAP TYPE : B22 B22 B22 CCT : 6000K 6000K









RMLB-19

WATTAGE : 30W

: 103x103x192 mm LxBxH

CCT : 6000K CAP TYPE : B22



RMLB-20

CCT

WATTAGE : 40W

: 117x117x215 mm LxBxH : 6000K

CAP TYPE : B22



RMLB-20

WATTAGE : 50W

LxBxH : 117x117x215 mm

: 6000K CCT CAP TYPE : B22



RMLB-16

WATTAGE : 10W

LxBxH : 106x200x30 mm

CCT : 6000K

CAP TYPE : B22



RMLB-17

WATTAGE : 15W

LxBxH : 106x230x30 mm

: 6000K CCT CAP TYPE : B22



RMLB-18

WATTAGE : 20W

LxBxH : 106x280x30 mm

: 6000K CCT

CAP TYPE : B22





CRI >80 >45,000 Hrs.



LED INVERTER BULBS



RMLB-14	RMLB-02		
WATTAGE		9W	9W
HEIGHT		110 mm	110 mm
DIA		57 mm	57 mm
сст		6000K	3000K
CAP TYPE		B22	B22
BACKUP	:	4 Hrs.	4 Hrs.



RMLB-14	J		RMLB-02
WATTAGE	:	12W	12W
HEIGHT		110 mm	110 mm
DIA		57 mm	57 mm
сст		6000K	3000K
CAP TYPE		B22	B22
BACKUP	:	4 Hrs.	4 Hrs.





>45,000 Hrs.

CRI >80

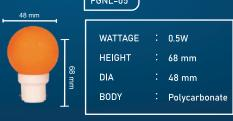


NIGHT LAMPS











HEIGHT

DIA

BODY

: 68 mm

: 48 mm

: Polycarbonate






CRI >80 >35,000 Hrs.




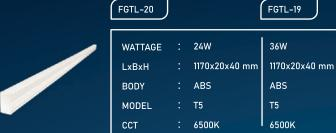
TUBE LIGHTS













INVERTER TUBE LIGHT

FGTL-13

 WATTAGE
 : 20W

 LxBxH
 : 1170x20x40 mm

 BODY
 : ABS

 MODEL
 : T5

 CCT
 : 6500K

 BACKUP
 : 3 Hrs.



 WATTAGE
 : 10W

 LxBxH
 : 590x20x40 mm

 BODY
 : ABS

 MODEL
 : T5

 CCT
 : 6500K

 BACKUP
 : 3 Hrs.











LED ROPE LIGHT



FGRL-01 FGRL-02

LED : 2835 2835 WATTAGE : 6W/Mtr. 6W/Mtr. LENGTH : 50 Mtr. 50 Mtr. : Pipe Type MODEL Pipe Type



FGRL-03

LED : 5050 5050 WATTAGE : 6W/Mtr. 6W/Mtr. LENGTH : 50 Mtr. 50 Mtr. : Pipe Type MODEL Pipe Type



FGRL-05

FGRL-06

LED : 2825 2835 WATTAGE : 8W/Mtr. 8W/Mtr. LENGTH : 50 Mtr. 50 Mtr. MODEL : Neon Strip Neon Strip



FGRL-08



LED : 5050 5050 WATTAGE : 8W/Mtr. 8W/Mtr. LENGTH : 50 Mtr. 50 Mtr. MODEL : Neon Strip Neon Strip



FGRL-09

FGRL-10

FGRL-04

LED : 2835 2835 WATTAGE : 5W/Mtr. 5W/Mtr. LENGTH : 5 Mtr. 5 Mtr. MODEL : Strip Type Strip Type



FGRL-11

FGRL-12

LED : 5050 5050 WATTAGE : 5W/Mtr. 5W/Mtr. LENGTH : 5 Mtr. 5 Mtr. MODEL : Strip Type Strip Type









COB Grille Light

6W - COB Grille Light

MaterialSize: 115 x 22 x 25 mm (LxWxH)

Light Source: Osram LED
LED CCT: 3000k, 4000k

Body Color : Black

Voltage : AC 220V, DC 48V
Housing : Matt Black
Material : Aluminum Alloy



12w - COB Grille Light

MaterialSize: 223 x 22 x 25 mm (LxWxH)

Light Source: Osram LED
LED CCT: 3000k, 4000k

Body Color : Black

Voltage : AC 220V, DC 48V
Housing : Matt Black
Material : Aluminum Alloy



18w – COB Grille Light

MaterialSize: 331 x 22 x 25 mm (LxWxH)

Light Source: Osram LED LED CCT: 3000k, 4000k

Body Color : Black

Voltage : AC 220V, DC 48V
Housing : Matt Black
Material : Aluminum Alloy

24W - COB Grille Light

MaterialSize: 439 x 22 x 25 mm (LxWxH)

Light Source: Osram LED LED CCT: 3000k, 4000k

Body Color : Black

Voltage : AC 220V, DC 48V
Housing : Matt Black
Material : Aluminum Alloy



30w - COB Grille Light

MaterialSize: 547 x 22 x 25 mm (LxWxH)

Light Source: Osram LED
LED CCT: 3000k, 4000k
Body Color: Black

Voltage : AC 220V, DC 48V
Housing : Matt Black
Material : Aluminum Alloy

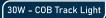




>35,000 Hrs.



COB Track Light





MaterialSize: 48 x 105 mm
Light Source: 0sram LED
LED CCT: 3000k, 4000k
Body Color: Black

Voltage : AC 220V, DC 48V
Housing : Matt Black
Material : Aluminum Alloy

12W – COB Magnetic Pendent



MaterialSize: 60 x 300 mm
Light Source: Osram LED
LED CCT: 3000k, 4000k
Body Color: Black

Voltage : AC 220V, DC 48V
Housing : Matt Black
Material : Aluminum Alloy

6W - COB Magnetic Pendent



MaterialSize: 30 x 300 mm

Light Source: Osram LED

LED CCT: 3000k, 4000k

Body Color: Black

Voltage : AC 220V, DC 48V
Housing : Matt Black
Material : Aluminum Alloy





>35,000 Hrs.





GM MODEL FLOOD LIGHT



FGFL-106 FGFL-91 FGFL-91

WATTAGE 30W 50W 60W LxBxH : 175x175x40 mm 220x230x50 mm 220x230x50 mm CCT : 6000K 6000K 6000K Lumen/W 100lm/w 100lm/w 100lm/w Input Voltage: 90-300V 90-300V 90-300V : 0.95 0.95 0.95



FGFL-90 FGFL-90

WATTAGE

: 100W LxBxH : 220x230x45 mm 220x230x45 mm CCT : 6000K 6000K 100lm/w 100lm/w Input Voltage: 90-300V 90-300V

: 0.95

120W

0.95




FGFL-98 FGFL-97

WATTAGE : 200W 240W LxBxH : 335x315x60 mm 335x315x60 mm CCT : 6000K 6000K Lumen/W 100lm/w 100lm/w Input Voltage: 90-300V 90-300V PF : 0.95 0.95





>50,000 Hrs.



GM MODEL FLOOD LIGHT



FGFL-94 FGFL-37 FGFL-39 FGFL-41

WATTAGE : 300W 350W 500W 400W LxBxH 380x370x60 mm 380x370x60 mm 460x495x60 mm : 380x370x60 mm CCT 6000K 6000K 6000K : 6000K Lumen/W 100lm/w 100lm/w 100lm/w 100lm/w Input Voltage: 90-300V 90-300V 90-300V 90-300V PF : 0.95 0.95 0.95 0.95



FGFL-107 FGFL-107 FGFL-108 FGFL-84 FGFL-84

WATTAGE : 600W 700W 750W 900W 1050W LxBxH : 350x480x140 mm 350x480x140 mm 350x480x140 mm 390x510x160 mm 390x510x160 mm CCT : 6000K 6000K 6000K 6000K 6000K Lumen/W 100lm/w 100lm/w 100lm/w 100lm/w 100lm/w Input Voltage: 90-300V 90-300V 90-300V 90-300V 90-300V PF : 0.95 0.95 0.95 0.95 0.95



CRI >80





LED RGB FLOOD LIGHT







FGFL-111 FGFL-76 FGFL-110

WATTAGE		50W	100W	120W
LxBxH		220x230x50 mm	220x230x50 mm	220x230x50 mm
ССТ		6000K	6000K	6000K
Lumen/W		100lm/w	100lm/w	100lm/w
Input Voltag	e :	90-300V	90-300V	90-300V
PF		0.95	0.95	0.95

CANOPY FLOOD LIGHT

FGFL-79

FGFL-75

 WATTAGE
 :
 80W
 100W

 LxBxH
 :
 375x375x100 mm
 375x375x100 mm

 CCT
 :
 6000K
 6000K

 Lumen/W
 :
 100lm/w
 100lm/w

 Input Voltage
 :
 90-300V
 90-300V

 PF
 :
 0.95
 0.95






LM MODEL FLOOD LIGHT

FGFL-57 FGFL-57 FGFL-59 FGFL-59 FGFL-66 FGFL-66 FGFL-60 FGFL-60 WATTAGE 18W 15W 24W 25W 32W 36W 45W 50W

60W LxBxH : 200x150x38 mm CCT : 6000K 6000K 6000K 6000K 6000K 6000K 6000K 6000K 6000K Lumen/W 100lm/w 100lm/w 100lm/w 100lm/w 100lm/w 100lm/w 100lm/w 100lm/w 100lm/w Input Voltage: 90-300V 90-300V 90-300V 90-300V 90-300V 90-300V 90-300V 90-300V 90-300V PF : 0.95 0.95 0.95 0.95 0.95 0.95 0.95 0.95 0.95

150 mm

255 mm



230 mm

FGFL-103 FGFL-65

FGFL-65 FGFL-72

FGFL-72

FGFL-67

WATTAGE 90W : 70W 100W 110W 120W 150W LxBxH 220x230x45 mm : 220x230x45 mm 220x230x45 mm 220x230x45 mm 220x230x45 mm 220x230x45 mm CCT : 6000K 6000K 6000K 6000K 6000K 6000K Lumen/W 100lm/w 100lm/w 100lm/w 100lm/w 100lm/w 100lm/w Input Voltage: 90-300V 90-300V 90-300V 90-300V 90-300V 90-300V PF : 0.95 0.95 0.95 0.95 0.95 0.95





FGFL-61





LED LM STREET LIGHT

FGSL-66 FGSL-66 FGSL-67 FGSL-63 FGSL-61 WATTAGE : 25W 30W 40W 45W 50W LxBxH : 210x120x60 mm 210x120x60 mm 210x120x60 mm 210x120x60 mm 210x120x60 mm CCT : 6000K 6000K 6000K 6000K 6000K Lumen/W : 100lm/w 100lm/w 100lm/w 100lm/w 100lm/w Input Voltage: 90-300V 90-300V 90-300V 90-300V 90-300V DIA ID : Flexible Flexible Flexible Flexible Flexible



FGSL-96 FGSL-96 FGSL-96 WATTAGE : 70W 90W 100W LxBxH : 210x120x60 mm 210x120x60 mm 210x120x60 mm CCT : 6000K 6000K 6000K Lumen/W 100lm/w 100lm/w 100lm/w Input Voltage: 90-300V 90-300V 90-300V DIA ID 68 68 68









LED GM STREET LIGHT



FGSL-53		FGSL-53	FGSL-53	FGSL-22	FGSL-33	FGSL-33	FGSL-34	FGSL-34	FGSL-34	FGSL-87
WATTAGE	: 15W	18W	24W	25W	36W	40W	45W	48W	50W	60W
LxBxH	: 305x95x50 mm	305x95x50 mm								
ССТ	: 6000K	6000K								
Lumen/W	: 100lm/w	100lm/w								
Input Voltage	: 90-300V	90-300V								
DIA ID	: 39	39	39	39	39	39	39	39	39	39



FGSL-48

WATTAGE : 70W

LxBxH : 305x95x60 mm

CCT : 6000K Lumen/W : 100lm/w

Input Voltage: 90-300V

DIA ID : 47



WATTAGE		90W	100W	110W	120W
LxBxH		320x145x60 mm	320x145x60 mm	320x145x60 mm	320x145x60 mi
ССТ		6000K	6000K	6000K	6000K
Lumen/W		100lm/w	100lm/w	100lm/w	100lm/w
Input Voltag	je :	90-300V	90-300V	90-300V	90-300V
DIA ID		52	52	52	52







LED HIGHBAY LIGHT



FGHB-17 FGHB-17

 WATTAGE
 : 50W
 80W

 CCT
 : 6000K
 6000K

 Height
 : 170 mm
 170 mm

 Fixture Dia
 : 215 mm
 215 mm



FGHB-18

 WATTAGE
 : 100W
 120W

 CCT
 : 6000K
 6000K

 Height
 : 170 mm
 170 mm

 Fixture Dia
 : 215 mm
 215 mm



FGHB-04 FGHB-04 FGHB-06 FGHB-06

WATTAGE : 130W 140W 150W 180W 200W 6000K 6000K 6000K 6000K 6000K Height : 170 mm 170 mm 170 mm 170 mm 170 mm Fixture Dia : 215 mm 215 mm 215 mm 215 mm 215 mm



FGHB-15

FGHB-15 FGHB-16

WATTAGE : 240W 250W 300W 400W CCT : 6000K 6000K 6000K 6000K : 170 mm Height 230 mm 230 mm 230 mm Fixture Dia : 215 mm 255 mm 255 mm 255 mm

FGHB-18







UNDERWATER LIGHT



FGUW-03

WATTAGE : 9W
Height : 46 mm
Upper Dia : 95 mm
Lumen/W : 100lm/w
Input Voltage : 90–300V



FGUW-01

WATTAGE : 18W
Height : 46 mm
Upper Dia : 125 mm
Lumen/W : 100lm/w
Input Voltage : 90–300V



FGUW-03

WATTAGE : 36W
Height : 80 mm
Upper Dia : 160 mm
Lumen/W : 100lm/w
Input Voltage : 90–300V



FGUW-07

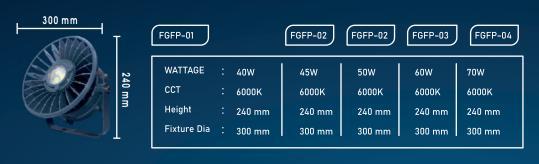
WATTAGE : 36W
Height : 80 mm
Upper Dia : 160 mm
Lumen/W : 100lm/w
Input Voltage : 90–300V







FLAMEPROOF FLOOD LIGHT





FGFP-08			FGFP-09
WATTAGE	:	150W	200W
ССТ		6000K	6000K
Height		290 mm	290 mm
Fixture Dia		600 mm	600 mm



FGFP-06 FGFP-07

 WATTAGE
 :
 80W
 100W
 120W

 CCT
 :
 6000K
 6000K
 6000K

 Height
 :
 240 mm
 240 mm
 240 mm

 Fixture Dia
 :
 300 mm
 300 mm
 300 mm







WELL GLASS LIGHT





GWG-06		FGWG-06	FGWG-01	FGWG-02	FGWG-03	FGWG-15	FGWG-11	FGWG-04	FGWG-1
WATTAGE :	25W	30W	35W	40W	42W	50W	60W	70W	75W
HEIGHT :	110 mm	150 mm							
DIA :	130 mm	200 mm							
сст :	6000K								
Input Voltage :	90-300V	90-300\							
DIFFUSER :	PC								







EXIT LIGHTS



FGEL-24

FGEL-43

WATTAGE : 10W

10W 10W

 LxBxH
 : 300x130x30 mm

 COLOUR
 : GREEN

300x130x30 mm

GREEN

FIRE A >

FGEL-25

WATTAGE : 20W

LxBxH : 300x130x30 mm

COLOUR : GREEN



FGEL-03

WATTAGE : 40W

LxBxH : 300x200x300 mm

COLOUR : Red + Warm White





0 >50,000 Hrs.



SPIKE LIGHTS



FGSP-04

FGSP-05

FGSP-06

FGSP-07

FGSP-03

FGSP-08

10W

WATTAGE : 5W 5W 5W 5W HEIGHT : 250 mm 250 mm 250 mm 250 mm UPPER DIA : 60 mm 60 mm 60 mm 60 mm

LOWER DIA : 5 mm 5 mm 5 mm

5 mm COLOUR : RED BLUE GREEN WARM WHITE

WATTAGE : 10W

HEIGHT : 280 mm 280 mm UPPER DIA : 75 mm 75 mm LOWER DIA : 8 mm 8 mm

: WARM WHITE COOL WHITE



FGSP-01

: 15W WATTAGE

HEIGHT : 280 mm UPPER DIA : 75 mm LOWER DIA : 8 mm

COLOUR : WARM WHITE





>30,000 Hrs.





WALL WASHER LIGHT



FGWW-01

LxBxH

FGWW-01

40W

0.95

WATTAGE : 36W

: 120x80x80 mm

: 0.95

: 100lm/w Lumen/W

Input Voltage: 90-300V

100lm/w

120x80x80 mm

90-300V

PAR LIGHTS



FGDJ-08

WATTAGE 100W HEIGHT 300 mm

COLOUR Multi Colour

: 300 mm

FGDJ-09

100W 300 mm 300 mm

Multi Colour

FGDJ-08

FGDJ-09

150W

WATTAGE HEIGHT 300 mm

: 300 mm COLOUR Multi Colour 300 mm Multi Colour

300 mm





>30,000 Hrs.







FGBL-10

WATTAGE : 15W

HEIGHT : 610 mm

L X B : 110 x 110 mm

CCT : 3000K

MATERIAL : Aluminium



FGBL-06

WATTAGE : 15W

 HEIGHT
 : 1000 - 1500 mm
 1000 - 1500 mm

 DIA
 : 600 x 88 mm
 600 x 88 mm

 CCT
 : 3000K - 6000K
 3000K - 6000K

 MATERIAL
 : Aluminium
 Aluminium

FGBL-04

18W



FGBL-09

WATTAGE : 20W

HEIGHT : 1000 mm

DIA : 88 mm

COLOUR : 3000K - 6000K

MATERIAL : Aluminium



FGBL-01

FGBL-02

 WATTAGE
 : 10W
 15W

 HEIGHT
 : 610 - 914 mm
 610 - 914 mm

 DIA
 : 88 mm
 88 mm

 CCT
 : 3000k - 6000K
 3000K - 6000K

 MATERIAL
 : Aluminium
 Aluminium



FGBL-07

WATTAGE : 10W
HEIGHT : 610 mm
DIA : 110 mm

CCT : 3000K - 6000K

MATERIAL : Aluminium



FGBL-08

WATTAGE : 20W

HEIGHT : 610 - 914 - 1000 mm

DIA : 88 mm

CCT : 3000K - 6000K

MATERIAL : Aluminium



CRI >80



>35,000 Hrs.







FGPT-01

FGPT-05

WATTAGE : 20W 20W : 370 mm HEIGHT 370 mm UPPER DIA: 900 mm 900 mm LOWER DIA: 100 mm 100 mm POLE OD : 75 mm 75 mm CCT : 6000K 6000K DIFFUSER : Clear Milky



FGPT-02

FGPT-06

WATTAGE : 40W 40W HEIGHT : 370 mm 370 mm UPPER DIA : 900 mm 900 mm LOWER DIA: 100 mm 100 mm POLE OD : 75 mm 75 mm CCT : 6000K 6000K DIFFUSER : Clear Milky



FGPT-03

FGPT-07

WATTAGE : 45W 45W HEIGHT : 370 mm 370 mm UPPER DIA: 1100 mm 1100 mm LOWER DIA: 150 mm 150 mm POLE OD : 70 mm 70 mm CCT : 6000K 6000K DIFFUSER : Clear Milky



FGPT-04

FGPT-08

 WATTAGE
 : 60W
 60W

 HEIGHT
 : 370 mm
 370 mm

 UPPER DIA
 : 1100 mm
 1100 mm

 LOWER DIA
 : 150 mm
 150 mm

 POLE OD
 : 70 mm
 70 mm


 CCT
 : 6000K
 6000K

 DIFFUSER
 : Clear
 Milky









FGPT-11

WATTAGE : 15W

LxBxH : 150x150x300 mm

COLOUR : Cool White

BODY : Aluminium



FGPT-09

WATTAGE : 15W

LxBxH : 150x150x300 mm

COLOUR : Warm White

BODY : Aluminium

900 mm
400 mm

FGPT-10

WATTAGE : 25W

HEIGHT : 400 mm
UPPER DIA : 900 mm

LOWER DIA: 85 mm

POLE OD : 85 mm

COLOUR : Cool White

O

CRI >80



>25,000 Hrs. Applications : Parks, Gardens, Residents, etc..





PORTABLE EMERGENCY LIGHTING SYSTEM TOWER TYPE AC GENSET

Rating Of Generator Set (In KVA)

FGEL-26

Material Of Tower

Number Of Cylinder In The Engine : 1

Minimum Continuous Working Hours : 5Hour

Gen Set Fuel Tank Capacity (Minimum) - In Litres : 3.5

Type Of Fuel : Petrol
Minimum System Lumens : 50000

Minimum System Lumens : 50000

Minimum Height Of Tower: : 4M

Type Of Mounting : With trolley

FGEL-41

1 KVA

Galvanised Iron/Mild steel

: 1 KVA

Rating Of Generator Set (In KVA) : 2 KVA

Number Of Cylinder In The Engine :

Minimum Continuous Working Hours : 12 Hour

Gen Set Fuel Tank Capacity (Minimum) - In Litres : 9.5

Type Of Fuel : Petrol

Minimum System Lumens : 60000-80000

Material Of Tower : Galvanised Iron/Mild steel

Minimum Height Of Tower: : 4M

Type Of Mounting : With trolley

FGEL-39

2 KVA

Rating Of Generator Set (In KVA) : 3 KVA

Number Of Cylinder In The Engine :

Minimum Continuous Working Hours : 12 - 18 Hour

Gen Set Fuel Tank Capacity (Minimum) - In Litres : 2

Type Of Fuel : Petrol

Minimum System Lumens : 60000 - 80000

Material Of Tower : Galvanised Iron/Mild steel

3 KVA

Minimum Height Of Tower: : 4M

Type Of Mounting : With trolley









PORTABLE EMERGENCY LIGHTING SYSTEM TOWER TYPE AC GENSET

FGEL-27 5 KVA

Rating Of Generator Set (In KVA) : 5 KVA

Number Of Cylinder In The Engine : 1

Minimum Continuous Working Hours : 12 - 30 Hour

Gen Set Fuel Tank Capacity (Minimum) - In Litres : 15 - 25

Type Of Fuel : Diesel

Minimum System Lumens : 80000 - 150000

Material Of Tower : Galvanised Iron/Mild steel

Minimum Height Of Tower: : 7-9M

Type Of Mounting : With trolley



FGEL-28

Rating Of Generator Set (In KVA)

: 7.5 KVA

7.5 KVA

Number Of Cylinder In The Engine : 2

Minimum Continuous Working Hours : 12 - 30 Hour

Gen Set Fuel Tank Capacity (Minimum) - In Litres : 15 - 40

Type Of Fuel : Diesel

Minimum System Lumens : 80000-150000

Material Of Tower : Galvanised Iron/Mild steel

Minimum Height Of Tower: : 7-9M

Type Of Mounting : With trolley





REMOTE AREA LIGHTING SYSTEM

FGEL-07 SINGLE POLE

Minimum System Lumen : 5000

Minimum Continuous Working Hours : 15 Hours

Chemistry Of Battery : Li-ion

Battery Voltage : 12V

Battery Capacity : 60AH

Minimum Height Of Tower : > 2 Mtr.

Material Of Tower : Aluminum

Protection Of The Entire Housing : IP66

Operating Temperature Range : -20 deg. C to +50 deg. C

FGEL-34

DOUBLE POLE

Minimum System Lumen : 5000*2

Minimum Continuous Working Hours : 8 - 15 Hours

Chemistry Of Battery : Li-ion
Battery Voltage : 12V

Battery Capacity : 60AH - 90AH

Minimum Height Of Tower : >2 Mtr.

Material Of Tower : Aluminum

Protection Of The Entire Housing : IP66

Operating Temperature Range : -20 deg. C to +50 deg. C

FGEL-33

FOUR POLE

Minimum System Lumen : 5000*4

Minimum Continuous Working Hours : 8 Hours
Chemistry Of Battery : Li-ion

Battery Voltage : 12V

Battery Capacity : 93AH

Minimum Height Of Tower : >2 Mtr.

Material Of Tower : Aluminum

Protection Of The Entire Housing : IP66

Operating Temperature Range : -20 deg. C to +50 deg. C







Applications: Construction Sites, Gardens, Coal Fields, etc..



FGEL-20

EMERGENCY LIGHT WITH TRIPOD STAND

Body Material : ALUMINIUM

Power : 80 - 400 W

HEIGHT : 3 Mtr.

Lightening Color : Cool White

Lighting Type : High Intensity Discharge LED

IP Rating : IP 66

Working Voltage : 90 - 300VAC, 50 - 60Hz

Features : Easy Installation on concrete

roof Used for Searching

Beam Range : 400+ Metres

PF : >0.95

Rotate : 360°

CCT : 5500K-6000K

CRI : >70

EFFICACY : 100 lm/W

Optical Grade : Reflector / Lens

Narrow Beam : 10° - 20° Reflector/Lens Eficiency : >90%



FLOOD LIGHT WITH TRIPOD STAND

Body Material : ALUMINIUM

Power : 80 – 400 W

HEIGHT : 3 Mtr.

Lightening Color : Cool White

Lighting Type : High Intensity Discharge LED

IP Rating : IP 66

Working Voltage : 90 - 300VAC, 50 - 60Hz

Features : Easy Installation on concrete

roof Used for Searching

Beam Range : 400+ Metres

PF : >0.95

Rotate : 360°

CCT : 5500K-6000K

CRI : >70

EFFICACY : 100 lm/W

Optical Grade : Reflector / Lens

Narrow Beam : 10° - 20°

Reflector/Lens Eficiency : >90%







100W Rechargeable Flood Ligh



50W Rechargeable Flood Light



Rechargeable Flood Light

Brand : Ascentech

Color : White, Cool White 6500k

Material : Aluminium

Style : Modern

Light Fixture Form : Floodlight

Room Type : Any

Specific Uses for Product : Both Indoor and Outdoor

Power Source : Battery Powered

Installation Type : Portable Freestanding Light

Special Feature : Cordless

Control Method : Remote

Light Source Type : LED

Finish Type : Powder Coated

Shade Material : Toughened Glass

No. of Light Source : 1

Voltage : 5 Volts (DC)
Light Color : Milky White
Lighting Method : Adjustable



FGEL-38

FIELD MOTORIZED REVOLVING SEARCH LIGHT



Body Material : ALUMINIUM

Power : 250 - 300W

Lightening Colour : Cool White

Lighting Type : High Intensity Discharge LED

IP Rating : IP 66

Working Voltage : 90 - 300VAC, 50 - 60Hz

Features : High Narrow Beam, Protection

from High/Low Volts

Beam Range : 500 - 600 Metres

PF : >0.95 Horizontal Rotation : 360°

Vertical Tilting : Upto 45°

Rotation Speed : 01-10 RPM

CCT : 5500K-6000K

Optical Grade : Reflector/Lens

Reflector/Lens Efficience : >90%

(With Control Panel and Remote)

FGEL-17

VEHICLE MOUNTED REVOLVING SEARCH LIGHT

LED : 50W (5w x 10)

Operating Voltage : 12V DC (With DC/ Car Cigarette

Lighter Socket)

Operating Options : Through Wireless remote control

with Left, Right, Up & Down functions

Colour/Material : Black/Polycarbonate

Beam Distance : Upto 500m Approx in clear weather

Lift time in Hours : 50,000 hour (Approx)

Rotation : Horizontal 360° & Vertical 90°

Base : Heavy Magnet base for stability

Weight : Around 4 Kgs (w/o battery

Dimension : 26 x 20.5 x 18 cms

Handle : Provided on the Top



FGEL-19

HIGHBAY MOTORIZED REVOLVING LIGHT

Body Material : ALUMINIUM

Power : 80 - 400 W

Lightening Color : Cool White

Lighting Type : High Intensity Discharge LED

IP Rating : IP 66

Working Voltage : 90 - 300VAC, 50 - 60Hz

Features : Easy Installation on concrete

roof Used for Searching

Beam Range : 400+ Metres

PF : >0.95 Rotate : 360°

Rotation Speed : 02 RPM

CCT : 5500K-6000K

Optical Grade : Reflector / Lens

Narrow Beam : 10° - 20°

Reflector/Lens Eficiency : >90% |

FGEL-18

HIGHBAY MANUAL REVOLVING LIGHT

Body Material : ALUMINIUM

Power : 80 - 400 W

Lightening Color : Cool White

Lighting Type : High Intensity Discharge LED

IP Rating : IP 66

Working Voltage : 90 - 300VAC, 50 - 60Hz

Features : Easy Installation on concrete

roof Used for Searching

Beam Range : 400+ Metres

PF : >0.95
Rotate : 360°

Rotation Speed : 02 RPM

CCT : 5500K-6000K

Optical Grade : Reflector / Lens

Narrow Beam : 10° - 20° Reflector/Lens Eficiency : >90%





HIGHBAY LIGHT WITH TRIPOD STAND



FGEL-21

Body Material ALUMINIUM 250W Power Lightening Color Cool White Lighting Type High Intensity Discharge LED IP Rating IP 66 Working Voltage 90-300VAC, 50-60Hz Features High Narrow Beam, Protection from High/Low Volts Beam Range 400+ Meters PF >0.95 Rotate 360° Minimum height of Tower 3M CCT 5500K-6000K **Optical Grade** Reect or/Lens Narrow Beam 10° - 20° Reflector/Lens Efficience >90%



500 Mtr. Range Revolving Search Light



FGEL-21

Body Material : ALUMINIUM

Power : 250 - 300W

Lightening Color : Cool White

Lighting Type : High Intensity Discharge LED

IP Rating : IP 66

Working Voltage : 90–300VAC, 50–60Hz

Features : High Narrow Beam, Protection from High/Low Volts

Beam Range : 500+ Meters

PF : >0.95Rotate : 360° Height of Tower : 4M

CCT : 5500K-6000K

Optical Grade : Reect or/Lens

Narrow Beam : 10° - 20°

Reflector/Lens Efficience : >90%



HELIPAD LIGHT

FGHP-02



Light Source : Ultra High Intensity LED

No. of LEDs : 4 LEDs (2 White LEDs & 2 RGB LEDs)

Input Charging Voltage : 220 V AC, 50 Hz
CRI (Ra) : > 70 (For white LEDs)

Height 12 Inch 8 Inch Length Width 8 Inch Weight 4.5 Kg **Body Color** Yellow **Body Material** Mild Steel Operation Mode 30 Hours Operating Voltage 5V DC Horizontal Output 360 degree

No. of Modes of Light : Four Modes (White Light, Blue Light, Green Light, Red Light)

Flash Characteristics : Instant Burning

Wind Speed (m/s) : 225
Humidity : 10-90 %
LED Life Hours (Minimum) : 50000 Hours

IP Rating : Ip67

Ambient Temperature : -20 to 55 degree C

Circuit Protection : Integrated



FGHH-36

Type of lamp LED Battery capacity (AH) 8 AH Wattage of lamp (Watt) 55 W

Lithium-ion/SMF Type of battery

Type of housing material ABS Warranty for HHSL (in years) 12 Months Lamp life (Hours) 50000 Run time(Hours) 6 Hours Battery Voltage (Volts) 3.7V Dia of search light (mm) 140 mm Lamp dimming Step type Effective distance of search light : >800 meters



FGHH-05

Type of lamp LED 8 AH Battery capacity (AH) Wattage of lamp (Watt) 30 W

Lithium-ion/SMF

Type of battery Type of housing material ABS Warranty for HHSL (in years) 12 Months 50000 Lamp life (Hours) 6 Hours Run time(Hours) 3.7V Battery Voltage (Volts) Dia of search light (mm) 115 mm Lamp dimming Step type Effective distance of search light : >600 meters

FGHH-21



Type of battery Lithium-ion/SMF

Type of housing material ABS Warranty for HHSL (in years) 12 Months Lamp life (Hours) 50000 Run time(Hours) 6 Hours Battery Voltage (Volts) 3.7V

Dia of search light (mm) 125-150 mm Lamp dimming Step type



FGHH-35

Type of lamp LED Battery capacity (AH) 9 AH Wattage of lamp (Watt) 50 W

Type of battery Lithium-ion/SMF

Type of housing material ABS Warranty for HHSL (in years) 12 Months Lamp life (Hours) 50000 Run time(Hours) 6 Hours Battery Voltage (Volts) 3.7V

Dia of search light (mm) 125-150 mm Lamp dimming Step type



FGHH-14



Type of lamp : LED
Battery capacity (AH) : 8 AH
Wattage of lamp (Watt) : 20 W

Type of battery : Lithium-ion/SMF

Type of housing material : ABS

Warranty for HHSL (in years) : 12 Months

Lamp life (Hours) : 50000

Run time(Hours) : 2 Hours

Battery Voltage (Volts) : 3.7V

Dia of search light (mm) : 100-125 mm

Lamp dimming : Step type

Effective distance of search light : 500 meters



FGHH-05

Type of lamp : LED

Battery capacity (AH) : 4-5 AH

Wattage of lamp (Watt) : 10 W

Type of battery : Lithium-ion/SMF

Type of housing material ABS Warranty for HHSL (in years) 12 Months Lamp life (Hours) 50000 Run time(Hours) 5 Hours Battery Voltage (Volts) 4.2 V Dia of search light (mm) 105 mm Lamp dimming Step type Effective distance of search light: 400 meters

FGHH-46



Type of lamp : LED
Battery capacity (AH) : 5 AH
Wattage of lamp (Watt) : 15 W

Type of housing material

Type of battery : Lithium-ion/SMF

ABS

Warranty for HHSL (in years) : 12 Months
Lamp life (Hours) : 50000
Run time(Hours) : 5.5 Hours
Battery Voltage (Volts) : 3.7 V
Dia of search light (mm) : 76-100 mm
Lamp dimming : Step type



FGHH-20

Type of lamp : LED

Battery capacity (AH) : 8 AH

Wattage of lamp (Watt) : 25 W

Type of battery : Lithium-ion/SMF

Type of housing material : ABS

Warranty for HHSL (in years) : 12 Months

Lamp life (Hours) : 50000

Run time(Hours) : 6 Hours

Battery Voltage (Volts) : 3.7 - 4.2 V

Dia of search light (mm) : 101-125 mm

Lamp dimming : Step type

FGHH-54

Type of lamp : LED

Dia of search light (mm) : 50 to 75

Wattage of lamp (Watt) : 30

Color temperature (Degree K) : 4000 to 4500 deg. K for other lamps

Type of battery : Lithium ion

Type of housing material : Aluminium

Warranty for HHSL (in years) : 12 Months (Li-ion battery)

Continuous search light operation : FOR LED/XENON >/= 3 HRS

time at maximum lumen output

(Hours)

Beam angle selection : Wide

Lamp dimming : Continuous

Effective distance of search light : >/= 100 metres

Type of front glass : Toughened, scratch resistant

Operation mode : High Beam/ Low Beam

Gross weight of Search light with : 1.8 kg (max.,) with Li-ion battery

battery (Kg) and Ingress protection

Accessories required : Recharging Adapter For Both Dc

And Ac/ Shoulder Strap

FGHH-29

Type of lamp : LED

Dia of search light (mm) : 50 to 75

Wattage of lamp (Watt) : 20

Color temperature (Degree K) : 5500 to 6500 deg. K for other lamps

IP Rating : IP-66

Beam angle selection : Narrow and Wide (both feature)

Built-in battery charger : No but external

Type of battery : Lithium ion

Type of housing material : Aluminium

Gross weight : 1.8 kg (max.,) with Li-ion battery

Warranty for HHSL (in years) : 12 Months (Li-ion battery)

Lamp dimming : Step type

lumen output (Hours) : FOR LED/XENON >/= 2 HRS

Operating Temperature range : -20 deg C to +55 deg C

Operating Range : >500 meter

charging time : 4Hrs

Lamp life : 50000hrs



FGHH-13

Type of lamp : LED

Dia of search light (mm) : 126 to 150

Wattage of lamp (Watt) : 10

Color temperature (Degree K) : 5500 to 6500 deg. K for other lamps

IP Rating : IP-66
Beam angle selection : Narrow
Built-in battery charger : Yes

Type of battery : Lithium ion

Type of housing material : Aluminium

Gross weight : 1.8 kg (max.,) with Li-ion battery

Warranty for HHSL (in years) : 12 Months (Li-ion battery)

Lamp dimming : Step type

lumen output (Hours) : FOR LED/XENON >/= 5 HRS

Operating Temperature range : -10 deg C to +55 deg C

Operating Range : >500 meter

charging time : 4Hrs

Lamp life : 50000hrs



FGHH-45

Type of lamp : LED

Dia of search light (mm) : 130 to 160

Wattage of lamp (Watt) : 55

Color temperature (Degree K) : 5500 to 6500 deg. K for other lamps

IP Rating : IP-66

Beam angle selection : Narrow and Wide (both feature)

Built-in battery charger : No but external

Type of battery : Lithium ion

Type of housing material : Aluminium

Gross weight : 4 Kg with Li-ion battery
Warranty for HHSL (in years) : 12 Months (Li-ion battery)

Lamp dimming : Step type

lumen output (Hours) : FOR LED/XENON >/= 2 HRS

Operating Temperature range : -20 deg C to +55 deg C

Operating Range : >500 meter

charging time : 4Hrs

Lamp life : 50000hrs



FGHH-61

Type of lamp : LED

Dia of search light (mm) : 50 to 75

Wattage of lamp (Watt) : 10

Color temperature (Degree K) : 5500 to 6500 deg. K for other lamps

Type of battery : Lithium ion

Type of housing material : Aluminium

Warranty for HHSL (in years) : 12 Months (Li-ion battery)

lumen output (Hours) : FOR LED/XENON >/= 5 HRS

Beam angle selection : Narrow

Built-in battery charger : NO but external

Battery Voltage (Volts) : 3.7

Light output of search light : 1000

Effective distance of search light: >/= 400 metres



FGHD-14

Material : Aluminium Alloy + ABS

LED Light Source : T6/XPE LED

Net Weight : 200g

Mode : High – LOW – Strobe

Battery : 1800 mAh / Built in Lithium Battery

Charging Method : Type - C USB

Sensor Distance : 10 cm

Runtime : 4 - 6 Hours

Function : Power Display / Power Bank

Switch : Press Switch + Long Power Bank

Zoomable Lense : Telescopic Zoomable Lense



SHOCK BATON & TRAFFIC BATON



FGHH-74

Weight : 01 Kg (Maximum)

Carriage : Hand Held Body Material : ABS

Operating Temperature : -20 to 50 degree C

Indicators : Full, Low & Charging Battery

Input Voltage : 220 Volt, 50Hz
Output Voltage : Minimum 10 KV

Activation of Shock : By Self-Return Trigger Switch



FGHH-63

Weight : 01 Kg (Maximum)

Carriage : Hand Held

Body Material : ABS

Operating Voltage : 3.7 V DC

Indicators : Full, Low & Charging Battery

Input Voltage : 220 Volt, 50Hz
Colour : Red, Green, White

Extra Features : Light on Top and Buzzer

FGHH-44

Type of lamp : LED

Dia of search light (mm) : 50 to 75

Wattage of lamp (Watt) : 10

Color temperature (Degree K) : 5500 to 6500 deg. K for other lamps

Type of battery : Lithium ion

Type of housing material : Aluminium

Warranty for HHSL (in years) : 12 Months (Li-ion battery)

lumen output (Hours) : FOR LED/XENON >/= 5 HRS

Beam angle selection : Narrow

Built-in battery charger : NO but external

Battery Voltage (Volts) : 3.7
Light output of search light : 1000

Effective distance of search light: >/= 400 metres



FGHH-39

Type of lamp : LED

Dia of search light (mm) : 130 to 160

Wattage of lamp (Watt) : 40

Color temperature (Degree K) : 5500 to 6500 deg. K for other lamps

IP Rating : IP-66

Beam angle selection : Narrow and Wide (both feature)

Built-in battery charger : No but external

Type of battery : Lithium ion

Type of housing material : Aluminium

Gross weight : 2.5 Kg with Li-ion battery
Warranty for HHSL (in years) : 12 Months (Li-ion battery)

Lamp dimming : Step type

lumen output (Hours) : FOR LED/XENON >/= 2 HRS

Operating Temperature range : -20 deg C to +55 deg C

Operating Range : >500 meter charging time : 4Hrs

Lamp life : 50000hrs





CONTACT US:-

Ascentech Lightening Solution Email - ascentechled@gmail.com Phone No. +91 81303 88587 Website :- www.ascentech.in

GET IN TOUCH



Scan for Website







Ascentech @asc

@ascentechofficial

@Ascentech