

PRODUCT CATALOGUE



ABOUT US


Ascentech, a DAC certified ISO 9001 & 14001 organization, has been a leading name in LED lighting from 2014. Ascentech is recognized as an R&D house. Ascentech has state-of-the-art testing equipments and conceives, designs and makes LED based products, including all electronics like led PCB's, LED drivers and fixtures. After final assembly, extensive in-house testing is done before supplying products to the market. We, at Ascentech, believe that it is critical for our products to have better illumination ability and energy efficiency and be also 100% fault-free. Therefore, to deliver the best quality products, we have followed a quality management process that adheres to international standards. We are backed by a pool of quality personnel who regularly check the production process to ensure that we leave no loopholes for any kind of fault to occur.

Ascentech vast product range is well accepted by various government, semi-government organizations/ institutions and private companies and has received satisfactory performance test certificates from them. Research & Development Ascentech has developed the technology behind LED-lighting systems after investing many man-years in R&D, mastering the technology - electronics and optics. We have an R&D lab having a dedicated facility and team working on new and innovative products for energy conservation. To meet the latest market demands, we are backed by a well equipped manufacturing unit with latest equipment and machines. Based on advanced and sophisticated technology, the different machines installed at our unit are capable of achieving our target production with full accuracy and quality.

INDEX



	COB LIGHTS	 02 - 09
	LED PANEL LIGHTS	11 - 21
	LED BULBS	23 - 29
	LED OUTDOOR LIGHTS	 31 - 43
Î	BOLLARD LIGHTS	45 - 45
	POST TOP LIGHTS	47 - 48
	EMERGENCY LIGHTS	50 - 57
	TORCH LIGHTS	59 - 64





COB SWIVEL DOWN LIGHTS



FGDL-05

 WATTAGE
 :
 9W

 HEIGHT
 :
 45 mm

 DIA
 :
 100 mm

 COLOUR
 :
 6500K

 CUT OUT DIA
 :
 80 mm



FGDL-07

WATTAGE : 15W

HEIGHT : 55 mm

DIA : 115 mm

COLOUR : 6500K

CUT OUT DIA : 95 mm



FGDL-09

WATTAGE : 20W
HEIGHT : 75 mm
DIA : 140 mm
COLOUR : 6500K
CUT OUT DIA : 120 mm



FGDL-10

 WATTAGE
 : 24W

 HEIGHT
 : 75 mm

 DIA
 : 140 mm

 COLOUR
 : 6500K

 CUT OUT DIA : 120 mm



FGDL-11

WATTAGE : 30W
HEIGHT : 75 mm
DIA : 160 mm
COLOUR : 6500K
CUT OUT DIA : 140 mm



FGDL-13

WATTAGE : 40W
HEIGHT : 75 mm
DIA : 160 mm
COLOUR : 6500K
CUT OUT DIA : 140 mm





CRI >80

>30,000 Hrs.



COB SPOT DOWN LIGHTS



FGDL-15

 WATTAGE
 :
 9W

 HEIGHT
 :
 65 mm

 DIA
 :
 75 mm

 COLOUR
 :
 6500K

 CUT OUT DIA :
 65 mm



FGDL-17

WATTAGE : 15W
HEIGHT : 80 mm
DIA : 85 mm
COLOUR : 6500K
CUT OUT DIA : 75 mm



FGDL-19

 WATTAGE
 :
 20W

 HEIGHT
 :
 90 mm

 DIA
 :
 95 mm

 COLOUR
 :
 6500K

 CUT OUT DIA
 :
 85 mm

CONCEALED LIGHT

FGDL-01



WATTAGE : 05W HEIGHT : 48 m

DIA : 115 mm

COLOUR : Cool White

CUTOUT DIA : 75 mm

BODY : Aluminium with PC

FGDL-03



WATTAGE : 07W
HEIGHT : 63 mm
DIA : 116 mm

COLOUR : Cool White

BODY : Aluminium with PC





CRI >80

>30,000 Hrs.



COB TRACK LIGHTS



FGTK-01

WATTAGE : 5W
CCT : 6000K
BODY : Aluminium



FGTK-02

WATTAGE : 10W
CCT : 6000K
BODY : Aluminium



FGTK-03

WATTAGE : 20W
CCT : 6000K
BODY : Aluminium



FGTK-04

WATTAGE : 30W
CCT : 6000K
BODY : Aluminium







ADJUSTABLE LED SURFACE COB LIGHT



FGTK-06

WATTAGE : 10W
CCT : 6000K
BODY : Aluminium



FGTK-07

WATTAGE : 20W
CCT : 6000K
BODY : Aluminium

COB SURFACE CYLINDER



FGDL-20

WATTAGE : 7W
HEIGHT : 70 mm
DIA : 55 mm
COLOUR : 6500K



FGDL-21

WATTAGE : 12W
HEIGHT : 90 mm
DIA : 70 mm
COLOUR : 6500K



FGDL-22

WATTAGE : 18W
HEIGHT : 100 mm
DIA : 85 mm
COLOUR : 6500K






CRI >80 >30,000 Hrs.



WALL LIGHT



FGWL-01

: 3W WATTAGE

LxBxH : 50x40x35 mm

: 3000K CCT

SHAPE : Rectangular

: 1 Way TYPE



FGWL-02

: 6W WATTAGE

: 50x40x35 mm LxBxH

: 3000K CCT

: Rectangular SHAPE

TYPE : 2 Way



FGWL-03

WATTAGE : 7W

LxBxH : 50x90x35 mm : 3000K CCT

: Rectangular SHAPE

: 2 Way TYPE



FGWL-04

: 6W WATTAGE

LxBxH : 75x75x35 mm

: 3000K CCT : Square SHAPE

: 2 Way TYPE



FGWL-05

: 7W WATTAGE

LxBxH : 70x70x50 mm

: 3000K CCT : Square SHAPE

: 2 Way TYPE



FGWL-06

: 12W WATTAGE

LxBxH : 70x70x50 mm

CCT : 3000K

: Square

: 4 Way TYPE









WATTAGE

: 75x110x40 mm

: Rectangular SHAPE

TYPE : 2 Way



WATTAGE

LxBxH : 160x80x45 mm

CCT : Rectangular SHAPE

TYPE : 2 Way





WALL CYLINDER UP-DOWN SPOT LIGHT

FGDL-23

WATTAGE : 12W

HEIGHT : 125 mm : 80 mm COLOUR : 6500K







LED FOOT LIGHT

FGFT-01

LxBxH

WATTAGE : 3W

: 100x100x60 mm

COLOUR : 3000K

BODY : Aluminum

CUT OUT SIZE : 90x90 mm

FGFT-02



WATTAGE : 6W

LxBxH : 100x100x60 mm

COLOUR : 3000K

BODY : Aluminum

CUT OUT SIZE : 90x90 mm

FGFT-03

WATTAGE : 12W

LxBxH : 100x100x60 mm

COLOUR : 3000K

BODY : Aluminum

CUT OUT SIZE: 90x90 mm







BULK HEAD LIGHT



FGBK-02

WATTAGE : 5W

LxBxH : 167x78x61 mm

CCT : 6000K

DIFFUSER : Polycarbonate



FGBK-02

WATTAGE : 10W

LxBxH : 167x78x61 mm
CCT : 6000K

DIFFUSER : Polycarbonate



FGBK-03

WATTAGE : 12W

LxBxH : 167x78x61 mm

CCT : 6000K

DIFFUSER : Polycarbonate



FGBK-03

WATTAGE : 15W

LxBxH : 167x78x61 mm

COLOUR : 6000K

DIFFUSER : Polycarbonate



FGBK-04

WATTAGE : 18W

LxBxH : 167x78x61 mm

COLOUR : 6000K

DIFFUSER : Polycarbonate



FGBK-04

WATTAGE : 20W

LxBxH : 167x78x61 mm

COLOUR : 6000K

DIFFUSER : Polycarbonate





CRI >80 >20,000 Hrs.





LED ULTRA SLIM ROUND PANEL



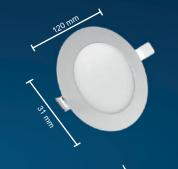
FGPL-02 FGPL-15

WATTAGE : 6W 6W HEIGHT : 31 mm 31 mm DIA : 120 mm 120 mm : Cool White COLOUR Warm White CUT OUT DIA: 100 mm 100 mm BODY : PC PC



FGPL-04 FGPL-17

WATTAGE : 12W 12W HEIGHT : 32 mm 32 mm : 170 mm DIA 170 mm COLOUR Cool White Warm White CUT OUT DIA: 150 mm 150 mm BODY : PC PC



WATTAGE : 9W 9W
HEIGHT : 31 mm 31 mm

FGPL-03

 HEIGHT
 : 31 mm
 31 mm

 DIA
 : 120 mm
 120 mm

 COLOUR
 : Cool White
 Warm White

 CUT OUT DIA
 : 100 mm
 100 mm

 BODY
 : PC
 PC



FGPL-18

FGPL-16

WATTAGE : 15W 15W **HEIGHT** : 32 mm 32 mm : 170 mm 170 mm COLOUR Cool White Warm White CUT OUT DIA: 150 mm 150 mm BODY : PC PC





CRI >80 >40,000 Hrs.



LED ULTRA SLIM ROUND PANEL



FGPL-20 FGPL-07 : 20W WATTAGE 20W : 32 mm HEIGHT 32 mm DIA : 225 mm 225 mm COLOUR : Cool White Warm White CUT OUT DIA: 200 mm 200 mm : PC BODY PC










LED ULTRA SLIM SQUARE PANEL



FGPL-28

WATTAGE

LxBxH

COLOUR

FGPL-47

: 6W

: 85x85x21 mm 85x85x21 mm : Cool White Warm White

CUT OUT DIA: 77 mm 77 mm : PC **BODY** PC

FGPL-29

WATTAGE : 9W

LxBxH : 120x120x21 mm COLOUR : Cool White CUT OUT DIA: 102 mm

: PC **BODY**

FGPL-48

9W

120x120x21 mm Warm White 102 mm PC

FGPL-30

WATTAGE : 12W

LxBxH COLOUR : Cool White

CUT OUT DIA: 127 mm

BODY

12W : 144x144x22 mm 144x144x22 mm Warm White

127 mm

PC

FGPL-49


: PC



FGPL-50

: 15W 15W WATTAGE

LxBxH : 169x169x22 mm 169x169x22 mm : Cool White COLOUR Warm White CUT OUT DIA: 153 mm 153 mm : PC BODY PC



FGPL-32

18W

: 18W WATTAGE

190x190x22 mm LxBxH

: Cool White **COLOUR** CUT OUT DIA: 178 mm

BODY : PC FGPL-51

190x190x22 mm

Warm White 178 mm

PC





CRI >80

>40,000 Hrs.



LED ULTRA SLIM SQUARE PANEL









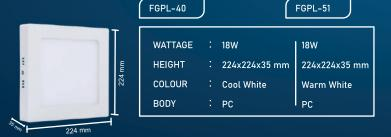
CRI >80





LED ULTRA SURFACE SQUARE PANEL











CRI >80 >40,000 Hrs.



LED ULTRA SURFACE SQUARE PANEL













CRI >80

>40,000 Hrs.



LED ULTRA SURFACE ROUND PANEL





FGPL-10 FGPL-23 WATTAGE : 15W 15W HEIGHT : 35 mm 35 mm : 225 mm 225 mm : Cool White COLOUR Warm White : PC BODY PC



FGPL-11

WATTAGE	:	18W	18W
HEIGHT		35 mm	35 mm
DIA		225 mm	225 mm
COLOUR		Cool White	Warm White
BODY		PC	PC

FGPL-24



WATTAGE : 24W 24W
HEIGHT : 35 mm 35 mm
DIA : 300 mm 300 mm
COLOUR : Cool White Warm White
BODY : PC PC

FGPL-26





FGPL-13

CRI >80 >40,000 Hrs.



LED DEEP ANTI GLARE SQUARE PANEL LIGHT



FGPL-71

COLOUR

WATTAGE : 12W

LxBxH : 115x105x105 mm

: 6500K

BODY : Aluminium



FGPL-73

WATTAGE : 18W

LxBxH : 150x135x135 mm

COLOUR : 6500K

BODY : Aluminium



FGPL-75

WATTAGE : 24W

LxBxH : 170x160x160 mm

COLOUR : 6500K

BODY : Aluminium

LED DEEP ANTI GLARE ROUND PANEL LIGHT



FGPL-70

WATTAGE : 12W
HEIGHT : 50 mm

DIA : 120 mm

COLOUR : 6500K

CUT OUT DIA: 115 mm

BODY : Aluminium



FGPL-72

WATTAGE : 18W

HEIGHT : 50 mm

DIA : 155 mm

COLOUR : 6500K

CUT OUT DIA : 150 mm

BODY : Aluminium



FGPL-74

WATTAGE : 24V

HEIGHT : 50 mm

DIA : 175 mm

COLOUR : 6500K

CUT OUT DIA: 170 mm

BODY : Aluminium





CRI >80 >40,000 Hrs.



LED ULTRA SLIM ROUND PANEL LIGHT



4W WATTAGE

FGPL-76

16 mm **HEIGHT** : 80 mm DIA

: 6500K COLOUR

BODY : Aluminum

CUT OUT DIA: 70 mm



WATTAGE

HEIGHT : 165 mm

: 6500K COLOUR

BODY : Aluminum

CUT OUT DIA: 155 mm



COLOUR

22W WATTAGE

: 215 mm : 6500K

: Aluminum

CUT OUT DIA: 200 mm

LED ULTRA SLIM SQUARE PANEL LIGHT



FGPL-81

: 4W WATTAGE

: 84x84x15 mm LxBxH : 6500K COLOUR **BODY** CUT OUT SIZE : 70x70 mm



FGPL-82

: 15W WATTAGE

: 162x162x15 mm LxBxH

: 6500K COLOUR BODY

CUT OUT SIZE : 150x150 mm



FGPL-83

: 22W WATTAGE

: 215x215x15 mm LxBxH

: 6500K COLOUR

: Aluminum BODY

CUT OUT SIZE : 200x200 mm





CRI >80

>40.000 Hrs.



LED ULTRA SURFACE ROUND PANEL LIGHT

FGPL-80

FGPL-7<u>9</u>

WATTAGE : 15W

HEIGHT : 32 mm

DIA : 168 mm

COLOUR : 6500K

BODY : Aluminum



WATTAGE : 18W
HEIGHT : 32 mm
DIA : 215 mm
COLOUR : 6500K
BODY : Aluminum

LED ULTRA SURFACE SQUARE PANEL LIGHT

FGPL-85

FGPL-84

 WATTAGE
 : 12W

 LxBxH
 : 115x115x32 mm

 COLOUR
 : 6500K

 BODY
 : Aluminum



WATTAGE : 18W

LxBxH : 165x165x32 mm

COLOUR : 6500K

BODY : Aluminum



WATTAGE : 24W

LxBxH : 215x215x32 mm

COLOUR : 6500K

BODY : Aluminum

FGPL-86





CRI >80

>40.000 Hrs.



LED STRIKER SLIM SURFACE LIGHT





WATTAGE : 5W
HEIGHT : 15 m

DIA : 68 mm
COLOUR : 6000K

BODY : Polycarbonate

FULL GLOW SURFACE STRIKER LIGHT

FGPL-69



WATTAGE : 5V

HEIGHT : 18 mr

A : 65 mm

COLOUR : 6000K

BODY : Polycarbonate









LED BULBS



RMLB-03 RMLB-05

 WATTAGE
 :
 7W
 7W

 HEIGHT
 :
 110 mm
 110 mm

 LxB
 :
 57 mm
 57 mm

 CAP TYPE
 :
 B22
 B22

 CCT
 :
 6000K
 3000K



RMLB-03

 WATTAGE
 : 9W
 9W

 HEIGHT
 : 110 mm
 110 mm

 LxB
 : 57 mm
 57 mm

 CAP TYPE
 : B22
 B22

 CCT
 : 6000K
 3000K

RMLB-05



RMLB-01

RMLB-11

RMLB-06

WATTAGE : 12W 12W
HEIGHT : 120 mm 120 mm

LxB : 65 mm 65 mm

CAP TYPE : B22 B22

CCT : 6000K 3000K



RMLB-01

RMLB-11

WATTAGE	15W	15W
HEIGHT	120 mm	120 mm
LxB	65 mm	65 mm
CAP TYPE	B22	B22
ССТ	6000K	3000K



RMLB-04

 WATTAGE
 : 20W

 HEIGHT
 : 133 mm

 LxB
 : 77 mm

 CAP TYPE
 : B22

 CCT
 : 6000K



RMLB-06

RMLB-06

: 22W 24W WATTAGE 25W HEIGHT : 150 mm 150 mm 150 mm LxB : 80 mm 80 mm 80 mm : B22 CAP TYPE B22 B22 CCT : 6000K 6000K





CRI >80

>45,000 Hrs.





RMLB-19

WATTAGE : 30W

LxBxH : 103x103x192 mm

CCT : 6000K
CAP TYPE : B22



RMLB-20

WATTAGE : 40W

LxBxH : 117x117x215 mm

CCT : 6000K

CAP TYPE : B22



RMLB-20

WATTAGE : 50W

LxBxH : 117x117x215 mm

CCT : 6000K

CAP TYPE : B22



RMLB-16

WATTAGE : 10W

LxBxH : 106x200x30 mm

CCT : 6000K

CAP TYPE : B22



RMLB-17

WATTAGE : 15W

LxBxH : 106x230x30 mm

CCT : 6000K
CAP TYPE : B22



RMLB-18

WATTAGE : 20W

LxBxH : 106x280x30 mm

CCT : 6000K
CAP TYPE : B22





CRI >80

>45,000 Hrs.



LED INVERTER BULBS



RMLB-14]		RMLB-02	
WATTAGE	:	9W	9W	
HEIGHT		110 mm	110 mm	
DIA		57 mm	57 mm	
сст		6000K	3000K	
CAP TYPE		B22	B22	
BACKUP	:	4 Hrs.	4 Hrs.	



RMLB-14	J		RMLB-02
WATTAGE	:	12W	12W
HEIGHT		110 mm	110 mm
DIA		57 mm	57 mm
сст		6000K	3000K
CAP TYPE		B22	B22
BACKUP	:	4 Hrs.	4 Hrs.







NIGHT LAMPS













CRI >80 >35,000 Hrs.



TUBE LIGHTS



WATTAGE : 5W

LxBxH : 305x20x40 mm

: ABS BODY MODEL : T5

CCT : 6500K

FGTL-05

: 10W WATTAGE

LxBxH : 610x20x40 mm

: ABS BODY MODEL

CCT : 6500K

FGTL-06

FGTL-12

12W

WATTAGE : 12W

: 610x20x40 mm 1200x120 mm LxBxH

: ABS BODY ABS

MODEL : T5 T8 ССТ : 6500K

6500K

FGTL-02

FGTL-08

6500K

WATTAGE : 18W 18W LxBxH : 1130x20x40 mm 1200x120 mm

: 6500K

BODY : ABS ABS MODEL CCT

FGTL-01

CCT

FGTL-09

6500K

WATTAGE : 20W 20W LxBxH : 1170x20x40 mm 1200x120 mm

BODY : ABS ABS MODEL : T5 T8

: 6500K

FGTL-15

FGTL-16

WATTAGE : 22W 22W

LxBxH : 1170x20x40 mm 1200x120 mm

: ABS **BODY** ABS MODEL : т5 T8

CCT : 6500K 6500K

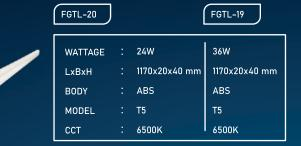




CRI >80

>25,000 Hrs.







INVERTER TUBE LIGHT

FGTL-13

 WATTAGE
 : 20W

 LxBxH
 : 1170x20x40 mm

 BODY
 : ABS

 MODEL
 : T5

MODEL : T5
CCT : 6500K
BACKUP : 3 Hrs.

FGTL-22

WATTAGE : 10W LxBxH : 590x20x40 mm

 BODY
 : ABS

 MODEL
 : T5

 CCT
 : 6500K

 BACKUP
 : 3 Hrs.





CRI >80

>25,000 Hrs.







LED ROPE LIGHT



FGRL-01 FGRL-02

LED : 2835 2835 WATTAGE : 6W/Mtr. 6W/Mtr. LENGTH : 50 Mtr. 50 Mtr. : Pipe Type MODEL Pipe Type



FGRL-03

FGRL-04

LED : 5050 5050 WATTAGE : 6W/Mtr. 6W/Mtr. LENGTH : 50 Mtr. 50 Mtr. : Pipe Type MODEL Pipe Type



FGRL-05

FGRL-06

LED : 2825 WATTAGE : 8W/Mtr. LENGTH : 50 Mtr. MODEL : Neon Strip

50 Mtr. Neon Strip

8W/Mtr.

2835

FGRL-07

FGRL-08



LED : 5050 5050 WATTAGE : 8W/Mtr. 8W/Mtr. LENGTH : 50 Mtr. 50 Mtr. MODEL : Neon Strip Neon Strip



FGRL-09

FGRL-10

LED : 2835 2835 WATTAGE : 5W/Mtr. 5W/Mtr. LENGTH : 5 Mtr. 5 Mtr. MODEL : Strip Type Strip Type



FGRL-11

FGRL-12

LED : 5050 5050 WATTAGE : 5W/Mtr. 5W/Mtr. LENGTH : 5 Mtr. 5 Mtr. MODEL : Strip Type Strip Type



CRI >80



>25,000 Hrs.



COLOUR TEMP. Red, Green, Blue, Yellow, Orange





GM MODEL FLOOD LIGHT



FGFL-106 FGFL-91 FGFL-91

WATTAGE 50W 30W 60W LxBxH : <u>1</u>75x175x40 mm 220x230x50 mm 220x230x50 mm CCT : 6000K 6000K 6000K Lumen/W 100lm/w 100lm/w 100lm/w Input Voltage: 90-300V 90-300V 90-300V 0.95 : 0.95 0.95



FGFL-90 FGFL-90

WATTAGE

: 100W LxBxH : 220x230x45 mm 220x230x45 mm CCT : 6000K 6000K 100lm/w 100lm/w Input Voltage: 90-300V 90-300V

: 0.95

120W

0.95



FGFL-98 FGFL-97

WATTAGE 240W : 200W LxBxH 335x315x60 mm : 335x315x60 mm CCT : 6000K 6000K Lumen/W 100lm/w 100lm/w Input Voltage: 90-300V 90-300V PF : 0.95 0.95





Applications: Stadium, Park, Street, Resident etc..



GM MODEL FLOOD LIGHT



FGFL-94 FGFL-37 FGFL-39 FGFL-41

WATTAGE : 300W 350W 500W 400W LxBxH 460x495x60 mm 380x370x60 mm 380x370x60 mm : 380x370x60 mm CCT 6000K 6000K 6000K : 6000K Lumen/W 100lm/w 100lm/w 100lm/w 100lm/w Input Voltage: 90-300V 90-300V 90-300V 90-300V PF : 0.95 0.95 0.95 0.95



FGFL-107 FGFL-107 FGFL-108 FGFL-84 FGFL-84

WATTAGE : 600W 700W 750W 900W 1050W LxBxH : 350x480x140 mm 350x480x140 mm 350x480x140 mm 390x510x160 mm 390x510x160 mm CCT : 6000K 6000K 6000K 6000K 6000K Lumen/W 100lm/w 100lm/w 100lm/w 100lm/w 100lm/w Input Voltage: 90-300V 90-300V 90-300V 90-300V 90-300V PF : 0.95 0.95 0.95 0.95 0.95



CRI >80







LED RGB FLOOD LIGHT



FGFL-111 FGFL-76 FGFL-110

WATTAGE : 50W 100W 120W LxBxH : 220x230x50 mm 220x230x50 mm 220x230x50 mm CCT : 6000K 6000K 6000K Lumen/W : 100lm/w 100lm/w 100lm/w Input Voltage : 90-300V 90-300V 90-300V : 0.95 0.95 0.95

CANOPY FLOOD LIGHT

FGFL-79

FGFL-75

 WATTAGE
 :
 80W
 100W

 LxBxH
 :
 375x375x100 mm
 375x375x100 mm

 CCT
 :
 6000K
 6000K

 Lumen/W
 :
 100lm/w
 100lm/w

 Input Voltage
 :
 90-300V
 90-300V

 PF
 :
 0.95
 0.95










LM MODEL FLOOD LIGHT

WATTAGE 18W : 15W 24W 25W 32W 36W 45W 50W 60W LxBxH : 200x150x38 mm CCT : 6000K 6000K 6000K 6000K 6000K 6000K 6000K 6000K 6000K Lumen/W 100lm/w 100lm/w 100lm/w 100lm/w 100lm/w 100lm/w 100lm/w 100lm/w 100lm/w Input Voltage: 90-300V 90-300V 90-300V 90-300V 90-300V 90-300V 90-300V 90-300V 90-300V PF : 0.95 0.95 0.95 0.95 0.95 0.95 0.95 0.95 0.95

150 mm

255 mm



230 mm

FGFL-103

FGFL-65

FGFL-65

FGFL-72

FGFL-72

FGFL-67

WATTAGE 90W : 70W 100W 110W 120W 150W LxBxH 220x230x45 mm : 220x230x45 mm 220x230x45 mm 220x230x45 mm 220x230x45 mm 220x230x45 mm CCT : 6000K 6000K 6000K 6000K 6000K 6000K Lumen/W 100lm/w 100lm/w 100lm/w 100lm/w 100lm/w 100lm/w Input Voltage: 90-300V 90-300V 90-300V 90-300V 90-300V 90-300V PF : 0.95 0.95 0.95 0.95 0.95 0.95









LED LM STREET LIGHT

FGSL-66 FGSL-66 FGSL-67 FGSL-63 FGSL-61 WATTAGE : 25W 30W 40W 45W 50W LxBxH : 210x120x60 mm 210x120x60 mm 210x120x60 mm 210x120x60 mm 210x120x60 mm CCT : 6000K 6000K 6000K 6000K 6000K Lumen/W : 100lm/w 100lm/w 100lm/w 100lm/w 100lm/w Input Voltage: 90-300V 90-300V 90-300V 90-300V 90-300V DIA ID : Flexible Flexible Flexible Flexible Flexible



FGSL-96		FGSL-96	FGSL-96
WATTAGE :	70W	90W	100W
LxBxH :	210x120x60 mm	210x120x60 mm	210x120x60 mm
сст :	6000K	6000K	6000K
Lumen/W :	100lm/w	100lm/w	100lm/w
Input Voltage :	90-300V	90-300V	90-300V
DIA ID :	68	68	68







>50,000 Hrs.



LED GM STREET LIGHT



FGSL-53		FGSL-53	FGSL-53	FGSL-22	FGSL-33	FGSL-33	FGSL-34	FGSL-34	FGSL-34	FGSL-87
WATTAGE	: 15W	18W	24W	25W	36W	40W	45W	48W	50W	60W
LxBxH	: 305x95x50 mm	305x95x50 mm								
сст	: 6000K	6000K								
Lumen/W	: 100lm/w	100lm/w								
Input Voltage	: 90-300V	90-300V								
DIA ID	: 39	39	39	39	39	39	39	39	39	39



FGSL-48

WATTAGE : 70W

LxBxH : 305x95x60 mm

CCT : 6000K Lumen/W : 100lm/w

Input Voltage : 90-300V

DIA ID : 47



FGSL-42			FGSL-42	FGSL-41	FGSL-41
WATTAGE	:	90W	100W	110W	120W
LxBxH		320x145x60 mm	320x145x60 mm	320x145x60 mm	320x145x60 mm
ССТ		6000K	6000K	6000K	6000K
Lumen/W		100lm/w	100lm/w	100lm/w	100lm/w
Input Voltage	:	90-300V	90-300V	90-300V	90-300V
DIA ID		52	52	52	52





CRI >80

>50,000 Hrs.




LED HIGHBAY LIGHT



FGHB-17 FGHB-17

WATTAGE : 50W 80W
CCT : 6000K 6000K
Height : 170 mm 170 mm
Fixture Dia : 215 mm 215 mm



FGHB-18

 WATTAGE
 : 100W
 120W

 CCT
 : 6000K
 6000K

 Height
 : 170 mm
 170 mm

 Fixture Dia
 : 215 mm
 215 mm



FGHB-04 FGHB-04 FGHB-06 FGHB-06

WATTAGE : 130W 140W 150W 180W 200W 6000K 6000K 6000K 6000K 6000K Height : 170 mm 170 mm 170 mm 170 mm 170 mm Fixture Dia : 215 mm 215 mm 215 mm 215 mm 215 mm



FGHB-15

FGHB-15 FGHB-13 FGHB-16

WATTAGE : 240W 250W 300W 400W CCT : 6000K 6000K 6000K 6000K : 170 mm Height 230 mm 230 mm 230 mm Fixture Dia : 215 mm 255 mm 255 mm 255 mm







UNDERWATER LIGHT





WATTAGE : 9W
Height : 46 mm
Upper Dia : 95 mm
Lumen/W : 100lm/w
Input Voltage : 90–300V



FGUW-01

WATTAGE : 18W
Height : 46 mm
Upper Dia : 125 mm
Lumen/W : 100lm/w
Input Voltage : 90–300V



FGUW-03

WATTAGE : 36W
Height : 80 mm
Upper Dia : 160 mm
Lumen/W : 100lm/w
Input Voltage : 90–300V



FGUW-07

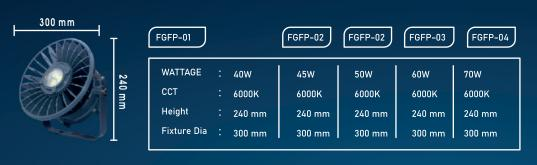
WATTAGE : 36W
Height : 80 mm
Upper Dia : 160 mm
Lumen/W : 100lm/w
Input Voltage : 90-300V








FLAMEPROOF FLOOD LIGHT





FGFP-08			FGFP-09
WATTAGE		150W	200W
сст		6000K	6000K
Height		290 mm	290 mm
Fixture Dia	:	600 mm	600 mm



FGFP-06	FGFP-06	FGFP-0

WATTAGE	:	80W	100W	120W
ССТ		6000K	6000K	6000K
Height		240 mm	240 mm	240 mm
Fixture Dia		300 mm	300 mm	300 mm





>80 >50,000 Hrs.



WELL GLASS LIGHT





WATTAGE :	25W	30W	35W	40W	42W	50W	60W	70W	75W
HEIGHT :	110 mm	150 mm							
DIA :	130 mm	200 mm							
сст :	6000K	6000K							
Input Voltage :	90-300V	90-300							







EXIT LIGHTS



FGEL-24

FGEL-43

WATTAGE : 10W

10W 10W

 LxBxH
 : 300x130x30 mm

 COLOUR
 : GREEN

300x130x30 mm

GREEN

FIRE A

FGEL-25

WATTAGE : 20W

LxBxH : 300x130x30 mm

COLOUR : GREEN



FGEL-03

WATTAGE : 40W

LxBxH : 300x200x300 mm

COLOUR : Red + Warm White







SPIKE LIGHTS



FGSP-07 FGSP-05 FGSP-06 FGSP-04

WATTAGE : 5W 5W 5W 5W HEIGHT : 250 mm 250 mm 250 mm 250 mm UPPER DIA : 60 mm 60 mm 60 mm 60 mm LOWER DIA : 5 mm 5 mm 5 mm 5 mm COLOUR : RED BLUE GREEN WARM WHITE



FGSP-03

FGSP-08

COOL WHITE

WATTAGE : 10W 10W HEIGHT : 280 mm 280 mm UPPER DIA : 75 mm 75 mm LOWER DIA : 8 mm 8 mm : WARM WHITE



FGSP-01

: 15W WATTAGE HEIGHT : 280 mm UPPER DIA : 75 mm LOWER DIA : 8 mm

COLOUR : WARM WHITE





>30,000 Hrs.





WALL WASHER LIGHT



FGWW-01 FGWW-01

WATTAGE : 36W

LxBxH : 120x80x80 mm

PF : 0.95

Lumen/W : 100lm/w

Input Voltage: 90-300V 90-300V

PAR LIGHTS



FGDJ-08 FGDJ-09

 WATTAGE
 : 100W
 100W

 HEIGHT
 : 300 mm
 300 mm

 DIA
 : 300 mm
 300 mm

 COLOUR
 : Multi Colour
 Multi Colour



FGDJ-08

40W

0.95

100lm/w

120x80x80 mm

FGDJ-09

150W

WATTAGE : 150W HEIGHT : 300 mm

DIA : 300 mm

COLOUR : Multi Colour

300 mm 300 mm Multi Colour

0



·80 >30,000 Hrs.







FGBL-10

WATTAGE : 15W

HEIGHT : 610 mm LXB : 110 x 110 mm

CCT : 3000K

MATERIAL : Aluminium



FGBL-06

CCT

WATTAGE : 15W

HEIGHT : 1000 - 1500 mm 1000 - 1500 mm : 600 x 88 mm 600 x 88 mm

FGBL-04

18W

: 3000K - 6000K 3000K - 6000K MATERIAL : Aluminium Aluminium



FGBL-09

WATTAGE : 20W

HEIGHT : 1000 mm DIA : 88 mm

COLOUR : 3000K - 6000K MATERIAL : Aluminium



FGBL-01

FGBL-02

WATTAGE : 10W 15W

: 610 - 914 mm HEIGHT 610 - 914 mm

DIA : 88 mm 88 mm

CCT : 3000k - 6000K 3000K - 6000K

MATERIAL : Aluminium Aluminium



FGBL-07

WATTAGE : 10W

: 610 mm HEIGHT

DIA : 110 mm

CCT : 3000K - 6000K

MATERIAL : Aluminium



FGBL-08

WATTAGE : 20W

HEIGHT : 610 - 914 - 1000 mm

DIA : 88 mm

CCT : 3000K - 6000K

MATERIAL : Aluminium





CRI >80 >35,000 Hrs.







FGPT-01

FGPT-05

WATTAGE : 20W 20W HEIGHT : 370 mm 370 mm UPPER DIA: 900 mm 900 mm LOWER DIA: 100 mm 100 mm POLE OD : 75 mm 75 mm CCT : 6000K 6000K DIFFUSER : Clear Milky



FGPT-02

FGPT-06

WATTAGE : 40W 40W HEIGHT : 370 mm 370 mm UPPER DIA : 900 mm 900 mm LOWER DIA: 100 mm 100 mm POLE OD : 75 mm 75 mm CCT : 6000K 6000K DIFFUSER : Clear Milky



FGPT-03

FGPT-07

WATTAGE		45W	45W
HEIGHT		370 mm	370 mm
UPPER DIA		1100 mm	1100 mm
LOWER DIA		150 mm	150 mm
POLE OD		70 mm	70 mm
ССТ		6000K	6000K
DIFFUSER	:	Clear	Milky



FGPT-04

FGPT-08

 WATTAGE
 : 60W
 60W

 HEIGHT
 : 370 mm
 370 mm

 UPPER DIA
 : 1100 mm
 1100 mm

 LOWER DIA
 : 150 mm
 150 mm

 POLE OD
 : 70 mm
 70 mm


 CCT
 : 6000K
 6000K

 DIFFUSER
 : Clear
 Milky









FGPT-11

WATTAGE : 15W

LxBxH : 150x150x300 mm

COLOUR : Cool White

BODY : Aluminium

150 mm



FGPT-09

WATTAGE : 15W

LxBxH : 150x150x300 mm

COLOUR : Warm White

BODY : Aluminium

900 mm
400 mm

FGPT-10

WATTAGE : 25W

HEIGHT : 400 mm
UPPER DIA : 900 mm

LOWER DIA: 85 mm

POLE OD : 85 mm

COLOUR : Cool White

O

CRI >80



>25,000 Hrs.





PORTABLE EMERGENCY LIGHTING SYSTEM TOWER TYPE AC GENSET

Rating Of Generator Set (In KVA)

FGEL-26

Number Of Cylinder In The Engine : 1

Minimum Continuous Working Hours : 5Hour

Gen Set Fuel Tank Capacity (Minimum) - In Litres : 3.5

Type Of Fuel : Petrol
Minimum System Lumens : 50000

Material Of Tower : Galvanised Iron/Mild steel

Minimum Height Of Tower: : 4M

Type Of Mounting : With trolley

FGEL-41

1 KVA

: 1 KVA

Rating Of Generator Set (In KVA) : 2 KVA

Number Of Cylinder In The Engine :

Minimum Continuous Working Hours : 12 Hour

Gen Set Fuel Tank Capacity (Minimum) - In Litres : 9.5

Type Of Fuel : Petrol

Minimum System Lumens : 60000-80000

Material Of Tower : Galvanised Iron/Mild steel

Minimum Height Of Tower: : 4M

Type Of Mounting : With trolley

FGEL-39

2 KVA

: 3 KVA

3 KVA

Number Of Cylinder In The Engine :

Rating Of Generator Set (In KVA)

Minimum Continuous Working Hours : 12 - 18 Hour

Gen Set Fuel Tank Capacity (Minimum) - In Litres : 2

Type Of Fuel : Petrol

Minimum System Lumens : 60000 - 80000

Material Of Tower : Galvanised Iron/Mild steel

Minimum Height Of Tower: : 4M

Type Of Mounting : With trolley









PORTABLE EMERGENCY LIGHTING SYSTEM TOWER TYPE AC GENSET

FGEL-27 5 KVA

Rating Of Generator Set (In KVA) : 5 KVA

Number Of Cylinder In The Engine : 1

Minimum Continuous Working Hours : 12 - 30 Hour

Gen Set Fuel Tank Capacity (Minimum) - In Litres : 15 - 25

Type Of Fuel : Diesel

Minimum System Lumens : 80000 - 150000

Material Of Tower : Galvanised Iron/Mild steel

Minimum Height Of Tower: : 7-9M

Type Of Mounting : With trolley



FGEL-28

7.5 KVA

Rating Of Generator Set (In KVA) : 7.5 KVA

Number Of Cylinder In The Engine : 2

Minimum Continuous Working Hours : 12 - 30 Hour

Gen Set Fuel Tank Capacity (Minimum) - In Litres : 15 - 40

Type Of Fuel : Diesel

Minimum System Lumens : 80000-150000

Material Of Tower : Galvanised Iron/Mild steel

Minimum Height Of Tower: : 7-9M

Type Of Mounting : With trolley





REMOTE AREA LIGHTING SYSTEM

FGEL-07 SINGLE POLE

5000 Minimum System Lumen

15 Hours Minimum Continuous Working Hours

Li-ion Chemistry Of Battery

12V Battery Voltage

60AH **Battery Capacity**

> 2 Mtr. Minimum Height Of Tower

Material Of Tower Aluminum

IP66 Protection Of The Entire Housing

-20 deg. C to +50 deg. C Operating Temperature Range

FGEL-34

DOUBLE POLE

5000*2 Minimum System Lumen

8 - 15 Hours Minimum Continuous Working Hours

Li-ion Chemistry Of Battery 12V

Battery Voltage

60AH - 90AH **Battery Capacity**

>2 Mtr. Minimum Height Of Tower

Material Of Tower Aluminum

IP66 Protection Of The Entire Housing

-20 deg. C to +50 deg. C **Operating Temperature Range**

FGEL-33

FOUR POLE

Minimum System Lumen

5000*4

8 Hours

Minimum Continuous Working Hours

Li-ion

Chemistry Of Battery Battery Voltage

12V

Battery Capacity

93AH

>2 Mtr. Minimum Height Of Tower

Aluminum Material Of Tower

IP66 Protection Of The Entire Housing

-20 deg. C to +50 deg. C **Operating Temperature Range**







Applications: Construction Sites, Gardens, Coal Fields, etc..



FGEL-20

EMERGENCY LIGHT WITH TRIPOD STAND

Body Material : ALUMINIUM

Power : 80 - 400 W

HEIGHT : 3 Mtr.

Lightening Color : Cool White

Lighting Type : High Intensity Discharge LED

IP Rating : IP 66

Working Voltage : 90 - 300VAC, 50 - 60Hz

Features : Easy Installation on concrete

roof Used for Searching

Beam Range : 400+ Metres

PF : >0.95

Rotate : 360°

CCT : 5500K-6000K

CRI : >70

EFFICACY : 100 lm/W

Optical Grade : Reflector / Lens

Narrow Beam : 10° - 20° Reflector/Lens Eficiency : >90%



FLOOD LIGHT WITH TRIPOD STAND

Body Material : ALUMINIUM

Power : 80 – 400 W

HEIGHT : 3 Mtr.

Lightening Color : Cool White

Lighting Type : High Intensity Discharge LED

IP Rating : IP 66

Working Voltage : 90 - 300VAC, 50 - 60Hz

Features : Easy Installation on concrete

roof Used for Searching

Beam Range : 400+ Metres

PF : >0.95

Rotate : 360°

CCT : 5500K-6000K

CRI : >70

EFFICACY : 100 lm/W

Optical Grade : Reflector / Lens

Narrow Beam : 10° - 20°

Reflector/Lens Eficiency : >90%





FGEL-38

ASCENTECHT ...

FIELD MOTORIZED REVOLVING SEARCH LIGHT

Body Material : ALUMINIUM

Power : 250 - 300W

Lightening Colour : Cool White

Lighting Type : High Intensity Discharge LED

IP Rating : IP 66

Working Voltage : 90 - 300VAC, 50 - 60Hz

Features : High Narrow Beam, Protection

from High/Low Volts

Beam Range : 500 - 600 Metres

PF : >0.95 Horizontal Rotation : 360°

Vertical Tilting : Upto 45°

Rotation Speed : 01-10 RPM

CCT : 5500K-6000K

Optical Grade : Reflector/Lens

Reflector/Lens Efficience : >90%

(With Control Panel and Remote)

FGEL-17

VEHICLE MOUNTED REVOLVING SEARCH LIGHT

LED : 50W (5w x 10)

Operating Voltage : 12V DC (With DC/ Car Cigarette

Lighter Socket)

Operating Options : Through Wireless remote control

with Left, Right, Up & Down functions

Colour/Material : Black/Polycarbonate

Beam Distance : Upto 500m Approx in clear weather

Lift time in Hours : 50,000 hour (Approx)

Rotation : Horizontal 360° & Vertical 90°

Base : Heavy Magnet base for stability

Weight : Around 4 Kgs (w/o battery

Dimension : 26 x 20.5 x 18 cms

Handle : Provided on the Top







HIGHBAY MOTORIZED REVOLVING LIGHT

Body Material : ALUMINIUM
Power : 80 - 400 W
Lightening Color : Cool White

Lighting Type : High Intensity Discharge LED

IP Rating : IP 66

Working Voltage : 90 - 300VAC, 50 - 60Hz

Features : Easy Installation on concrete

roof Used for Searching

Beam Range : 400+ Metres

PF : >0.95 Rotate : 360°

Rotation Speed : 02 RPM

CCT : 5500K-6000K

Optical Grade : Reflector / Lens

Narrow Beam : 10° - 20°

Reflector/Lens Eficiency : >90%



HIGHBAY MANUAL REVOLVING LIGHT



Lighting Type : High Intensity Discharge LED

IP Rating : IP 66

Working Voltage : 90 - 300VAC, 50 - 60Hz

Features : Easy Installation on concrete

roof Used for Searching

Beam Range : 400+ Metres

PF : >0.95
Rotate : 360°

Rotation Speed : 02 RPM

CCT : 5500K-6000K

Optical Grade : Reflector / Lens

Narrow Beam : 10° - 20° Reflector/Lens Eficiency : >90%





HIGHBAY LIGHT WITH TRIPOD STAND



Body Material ALUMINIUM 250W Power Lightening Color Cool White Lighting Type High Intensity Discharge LED IP Rating IP 66 Working Voltage 90-300VAC, 50-60Hz Features High Narrow Beam, Protection from High/Low Volts Beam Range 400+ Meters PF >0.95 Rotate 360° Minimum height of Tower 3M CCT 5500K-6000K Optical Grade Reect or/Lens Narrow Beam 10° - 20°

>90%

Reflector/Lens Efficience



HELIPAD LIGHT

FGHP-02



Light Source : Ultra High Intensity LED

No. of LEDs : 4 LEDs (2 White LEDs & 2 RGB LEDs)

Input Charging Voltage : 220 V AC, 50 Hz
CRI (Ra) : > 70 (For white LEDs)

12 Inch Height 8 Inch Length Width 8 Inch Weight 4.5 Kg **Body Color** Yellow **Body Material** Mild Steel Operation Mode 30 Hours Operating Voltage 5V DC Horizontal Output 360 degree

No. of Modes of Light : Four Modes (White Light, Blue Light, Green Light, Red Light)

Flash Characteristics : Instant Burning

Wind Speed (m/s) : 225
Humidity : 10-90 %
LED Life Hours (Minimum) : 50000 Hours

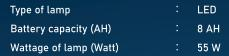
IP Rating : Ip67

Ambient Temperature : -20 to 55 degree C

Circuit Protection : Integrated



FGHH-36



Lithium-ion/SMF Type of battery

Type of housing material ABS Warranty for HHSL (in years) 12 Months Lamp life (Hours) 50000 Run time(Hours) 6 Hours Battery Voltage (Volts) 3.7V Dia of search light (mm) 176 mm Lamp dimming Step type Effective distance of search light : >800 meters



FGHH-05

Type of lamp LED 8 AH Battery capacity (AH) Wattage of lamp (Watt) 30 W

Lithium-ion/SMF

Type of battery Type of housing material ABS Warranty for HHSL (in years) 12 Months 50000 Lamp life (Hours) 6 Hours Run time(Hours) 3.7V Battery Voltage (Volts) Dia of search light (mm) 115 mm Lamp dimming Step type Effective distance of search light : >600 meters

FGHH-21



Type of battery Lithium-ion/SMF

Type of housing material ABS Warranty for HHSL (in years) 12 Months Lamp life (Hours) 50000 Run time(Hours) 6 Hours Battery Voltage (Volts) 3.7V Dia of search light (mm)

125-150 mm Lamp dimming Step type



FGHH-35

Type of lamp LED Battery capacity (AH) 9 AH Wattage of lamp (Watt) 50 W

Type of battery Lithium-ion/SMF

125-150 mm

Type of housing material ABS Warranty for HHSL (in years) 12 Months Lamp life (Hours) 50000 Run time(Hours) 6 Hours Battery Voltage (Volts) 3.7V

Lamp dimming Step type

Dia of search light (mm)









FGHH-14

LED Type of lamp Battery capacity (AH) 8 AH Wattage of lamp (Watt) 20 W

Lithium-ion/SMF Type of battery

Type of housing material ABS Warranty for HHSL (in years) 12 Months 50000 Lamp life (Hours) Run time(Hours) 2 Hours Battery Voltage (Volts) 3.7V

Dia of search light (mm) 100-125 mm Lamp dimming Step type Effective distance of search light : 500 meters



FGHH-05

Type of lamp LED Battery capacity (AH) 4-5 AH Wattage of lamp (Watt) 10 W

Lithium-ion/SMF Type of battery Type of housing material ABS Warranty for HHSL (in years) 12 Months Lamp life (Hours) 50000 Run time(Hours) 5 Hours Battery Voltage (Volts) 4.2 V Dia of search light (mm) 105 mm Lamp dimming Step type Effective distance of search light: 400 meters

FGHH-46



Type of lamp LED Battery capacity (AH) 5 AH Wattage of lamp (Watt) 15 W

Type of housing material

Type of battery Lithium-ion/SMF

ABS

Warranty for HHSL (in years) 12 Months Lamp life (Hours) 50000 Run time(Hours) 5.5 Hours Battery Voltage (Volts) 3.7 V Dia of search light (mm) 76-100 mm Lamp dimming Step type



FGHH-20

LED Type of lamp Battery capacity (AH) 8 AH Wattage of lamp (Watt) 25 W

Type of battery Lithium-ion/SMF

Type of housing material ABS Warranty for HHSL (in years) 12 Months Lamp life (Hours) 50000 Run time(Hours) 6 Hours Battery Voltage (Volts) 3.7 - 4.2 V Dia of search light (mm) 101-125 mm Lamp dimming Step type

FGHH-54

: LED Type of lamp

: 50 to 75

Dia of search light (mm) Wattage of lamp (Watt)

: 30

Color temperature (Degree K)

: 4000 to 4500 deg. K for other lamps

Type of battery

: Lithium ion

Type of housing material

: Aluminium

Warranty for HHSL (in years)

: 12 Months (Li-ion battery)

Continuous search light operation : FOR LED/XENON >/= 3 HRS

time at maximum lumen output

(Hours)

: Wide

Lamp dimming

: Continuous

Beam angle selection

Effective distance of search light : >/= 100 metres

Type of front glass

: Toughened, scratch resistant

Operation mode

: High Beam/ Low Beam

Gross weight of Search light with : 1.8 kg (max.,) with Li-ion battery

battery (Kg) and Ingress protection

Accessories required

: Recharging Adapter For Both Dc

And Ac/ Shoulder Strap

FGHH-29

: LED Type of lamp

: 50 to 75 Dia of search light (mm)

Wattage of lamp (Watt) 20

Color temperature (Degree K) 5500 to 6500 deg. K for other lamps

IP Rating IP-66

Beam angle selection Narrow and Wide (both feature)

Built-in battery charger No but external

Type of battery Lithium ion Type of housing material Aluminium

Gross weight 1.8 kg (max.,) with Li-ion battery

Warranty for HHSL (in years) 12 Months (Li-ion battery)

Lamp dimming Step type

lumen output (Hours) FOR LED/XENON >/= 2 HRS

Operating Temperature range -20 deg C to +55 deg C

Operating Range >500 meter

charging time 4Hrs

Lamp life 50000hrs





FGHH-13

Type of lamp : LED

Dia of search light (mm) : 126 to 150

Wattage of lamp (Watt) : 10

Color temperature (Degree K) : 5500 to 6500 deg. K for other lamps

IP Rating : IP-66
Beam angle selection : Narrow
Built-in battery charger : Yes

Type of battery : Lithium ion

Type of housing material : Aluminium

Gross weight : 1.8 kg (max.,) with Li-ion battery

Warranty for HHSL (in years) : 12 Months (Li-ion battery)

Lamp dimming : Step type

lumen output (Hours) : FOR LED/XENON >/= 5 HRS

Operating Temperature range $\,$: -10 deg C to +55 deg C

Operating Range : >500 meter charging time : 4Hrs Lamp life : 50000hrs



FGHH-45

Type of lamp : LED

Dia of search light (mm) : 130 to 160

Wattage of lamp (Watt) : 55

Color temperature (Degree K) : 5500 to 6500 deg. K for other lamps

IP Rating : IP-66

Beam angle selection : Narrow and Wide (both feature)

Built-in battery charger : No but external

Type of battery : Lithium ion

Type of housing material : Aluminium

Gross weight : 4 Kg with Li-ion battery
Warranty for HHSL (in years) : 12 Months (Li-ion battery)

Lamp dimming : Step type

lumen output (Hours) : FOR LED/XENON >/= 2 HRS

Operating Temperature range : -20 deg C to +55 deg C

Operating Range : >500 meter

charging time : 4Hrs

Lamp life : 50000hrs



FGHH-61

Type of lamp : LED

Dia of search light (mm) : 50 to 75

Wattage of lamp (Watt) : 10

Color temperature (Degree K) : 5500 to 6500 deg. K for other lamps

Type of battery : Lithium ion

Type of housing material : Aluminium

Warranty for HHSL (in years) : 12 Months (Li-ion battery)

lumen output (Hours) : FOR LED/XENON >/= 5 HRS

Beam angle selection : Narrow

Built-in battery charger : NO but external

Battery Voltage (Volts) : 3.7

Light output of search light : 1000

Effective distance of search light: >/= 400 metres



FGHD-14

Material : Aluminium Alloy + ABS

LED Light Source : T6/XPE LED

Net Weight : 200g

Mode : High - LOW - Strobe

Battery : 1800 mAh / Built in Lithium Battery

Charging Method : Type - C USB

Sensor Distance : 10 cm

Runtime : 4 - 6 Hours

Function : Power Display / Power Bank

Switch : Press Switch + Long Power Bank

Zoomable Lense : Telescopic Zoomable Lense



SHOCK BATON & TRAFFIC BATON





FGHH-74

Weight : 01 Kg (Maximum)

Carriage : Hand Held

Body Material : ABS

Operating Temperature : -20 to 50 degree C

Indicators : Full, Low & Charging Battery

Input Voltage : 220 Volt, 50Hz
Output Voltage : Minimum 10 KV

Activation of Shock : By Self-Return Trigger Switch



FGHH-63

Weight : 01 Kg (Maximum)

Carriage : Hand Held

Body Material : ABS

Operating Voltage : 3.7 V DC

Indicators : Full, Low & Charging Battery

Input Voltage : 220 Volt, 50Hz

Colour : Red, Green, White

Extra Features : Light on Top and Buzzer



Type of lamp : LED

Dia of search light (mm) : 50 to 75

Wattage of lamp (Watt) : 10

Color temperature (Degree K) : 5500 to 6500 deg. K for other lamps

Type of battery : Lithium ion

Type of housing material : Aluminium

Warranty for HHSL (in years) : 12 Months (Li-ion battery)

lumen output (Hours) : FOR LED/XENON >/= 5 HRS

Beam angle selection : Narrow

Built-in battery charger : NO but external

Battery Voltage (Volts) : 3.7
Light output of search light : 1000

Effective distance of search light: >/= 400 metres



FGHH-39

Type of lamp : LED

Dia of search light (mm) : 130 to 160

Wattage of lamp (Watt) : 40

Color temperature (Degree K) : 5500 to 6500 deg. K for other lamps

IP Rating : IP-66

Beam angle selection : Narrow and Wide (both feature)

Built-in battery charger : No but external

Type of battery : Lithium ion

Type of housing material : Aluminium

Gross weight : 2.5 Kg with Li-ion battery

Warranty for HHSL (in years) : 12 Months (Li-ion battery)

Lamp dimming : Step type

lumen output (Hours) : FOR LED/XENON >/= 2 HRS

Operating Temperature range : -20 deg C to +55 deg C

Operating Range : >500 meter charging time : 4Hrs
Lamp life : 50000hrs





CONTACT US:-

Ascentech Lightening Solution Email - ascentechled@gmail.com Phone No. +91 81303 88587 Website:-www.ascentech.in

GET IN TOUCH



Scan for Website







@ascentechofficial

@Ascentech